Kim Reynolds · Governor Adam Gregg · Lt. Governor

Matthew N. Strawn · Chief Executive Officer

AGENDA IOWA LOTTERY BOARD

September 29, 2020 10:30 am

- Teleconference Only -

Conference Call Phone Number: 515-206-9299

(No PIN # is required to join the call)

Due to the ongoing public health emergency and in compliance with Iowa Code section 21.8 as modified by the Governor's Public Health Emergency Proclamation, dated September 18, 2020, this meeting of the Iowa Lottery Board will be conducted by telephone.

- I. Call to Order
 - a. Approval of Agenda
 - b. Approval of Minutes June 23, 2020
- II. CEO Update
- III. Quarterly Reports
 - a. Sales and Marketing
 - b. Security
 - c. IT Systems
 - d. External Relations
 - e. Financial
- IV. FY22 and FY23 Budget
- V. Pull-Tab Vending Machine Maintenance Contract Extension
- VI. Pull-Tab Printing Contract Extension
- VII. Adjournment

If you require the assistance of auxiliary aids or services to participate in or attend the meeting because of a disability please call our ADA coordinator at 515-725-7864, or if you are hearing impaired, call Relay TTY at 1-800-735-2942.

MINUTES IOWA LOTTERY BOARD

June 23, 2020 10:30 a.m.

The Iowa Lottery Board convened at 10:30 a.m. via conference call; Board Chairperson Mary Junge presiding.

Board Members Present on Teleconference:

Mary Junge, Sherrae Hanson, John Quinn, Josh Cook, Mary Rathje; Hon. Michael Fitzgerald

Board Members Absent:

None

Lottery Staff Participating:

Matt Strawn, CEO; Larry Loss, COO; Teri Wood, VP, Sales and Marketing; Michael Conroy, VP, Finance; Cam Coppess, VP, Security; Mary Neubauer, VP, External Relations; Megan Tooker, VP, Legal Counsel; David Ranscht, AAG; Deb Bassett, Board Secretary.

Others Present on Conference Call:

Sylvia Main, Pollard; Colleen Rowen, IGT; James Lynch, Cedar Rapids Gazette

CALL TO ORDER

Chairperson Junge called the meeting to order at 10:30 a.m. and roll was taken. There was a quorum. Junge announced the meeting would be held via teleconference in accordance with Iowa Code section 21.8.

Rathje moved to conduct the meeting via teleconference. Hanson seconded. Motion carried unanimously.

APPROVAL OF AGENDA

Cook moved to approve the agenda for the meeting. Hanson seconded. Motion carried unanimously.

APPROVAL OF MINUTES

Rathje moved to approve the March 24, 2020 board meeting minutes. Cook seconded. Motion carried unanimously.

CEO UPDATE

Strawn congratulated Mary Junge on her unanimous confirmation by the Iowa Senate to another 4 year term on the Iowa Lottery Board.

Strawn discussed the practices and policies the Lottery has enacted over the past months to keep staff and customers safe during the public health emergency and thanked staff for their service and dedication. Strawn previewed some of the reports that other senior Lottery staff would be providing during the meeting. Strawn noted that, in a year that has been unprecedented and challenging, he is proud of the accomplishments the Lottery team has achieved this fiscal year.

QUARTERLY REPORTS

Sales and Marketing:

Wood stated that the Lottery is honored to have worked with the Governor's Office, the Department of Public Health, and the Department of Homeland Security and Emergency Management over the past few months to push out and promote their educational and informational messages related to COVID resources during the pandemic. The Lottery has donated advertising space on its statewide digital billboard network, on digital monitor screens at 2300 retailer locations, and the Lottery website for public health related messages.

Wood shared that the Lottery's is currently rerunning a portion of the recent Instaplay promotion, with the focus on \$10 and \$20 tickets, because Instaplay games are very popular with players. Wood also talked about the Lottery's VIP Club Prize Zone which launched in February of this year. Prize Zone has been the primary promotional source during the spring months and that will continue in the summer. The Lottery has been able to engage with VIP club members by giving them opportunities to enter qualifying, non-winning tickets in the Zone where they can win cash and prizes.

Wood shared that 2 new employees have joined the Sales and Marketing team due to recent retirements.

Security:

Coppess discussed the security report. Coppess stated that the security team has done a 144 compliance checks since May 18th at retailer locations across the state.

External Relations:

Neubauer discussed the projects the External Relations team has been involved in during the spring. The Lottery has pushed out information about the importance of the 2020 Census by putting Census related messages on lotto tickets, point-of-sale screens at retail locations, and on social media.

Neubauer stated March was National Problem Gambling Awareness Month and the Lottery pushed out its messaging the first week of March, prior to the time that the COVID-19 crisis became evident.

Neubauer stated that the curb-side claim process is going smoothly and keeping everybody safe. She also shared that a new page was created on the Lottery website, the Give Back page, to explain how each \$1 spent on Lottery products is used and the causes supported by the proceeds.

Legal:

Tooker provided an update on contract negotiations with Scientific Games for the new central gaming system. Since the last board meeting, Lottery staff has gone through Scientific Games proposal and identified items offered that the Lottery wants to explore, such as debit card readers on kiosks. Tooker stated the Lottery expects to have a fully executed agreement in July. In addition, Coppess is working on the required background investigation of Scientific Games.

Financial:

Conroy gave a financial report. The performance measures show sales and proceeds through May 2020 exceeding the budget by \$15.4 million and \$6.3 million respectively. Operating expenses are below budget by \$1.9 million and prizes are \$19.4 million ahead of budget.

Hanson moved to approve the Quarterly Reports. Rathje seconded. Motion carried unanimously.

FY21 BUDGET

Conroy discussed the FY21 budget. The budget includes a 2.1% across-the-board pay increase for all lottery staff, including key employees. The overall budget figures presented are the same as those approved by the Board previously during the September 24, 2019 board meeting. He noted the key employee increase is not effective without board approval and will be presented later in the meeting.

Hanson moved to approve the FY21 Budget. Cook seconded. Motion carried unanimously.

NASPL INVOICE

Loss stated the Lottery has been a member of the North American Association of State and Provincial Lotteries (NASPL) for many years. NASPL has been an invaluable asset to the Lottery and provided staff with many educational and professional development opportunities. Although NASPL has cancelled all of its conferences this year due to COVID-19, it is still providing training through on-line and electronic events. Additionally, NASPL has expanded the NASPL Matrix that is the on-line portal to lottery white papers, responsible gaming resources and the industry API. As members of NASPL, the lowa Lottery would have access to this expanded site.

Loss stated NASPL has invoiced the Lottery \$5,000 for Iowa Lottery staff to participate in these NASPL opportunities. Loss indicated that, previously, the Board approved the Lottery's membership in NASPL for calendar year 2020.

Loss requested the Board approve the NASPL package offered to the Lottery this year.

Rathje moved to approve the NASPL invoice. Cook seconded. Motion carried unanimously.

KEY EMPLOYEE COMPENSATION

Loss stated Lottery key employee salaries are set by the CEO and board.

Loss requested the board to authorize a 2.1% across-the-board pay increase effective July 1, 2020 for Lottery key employees; the same amount approved by the State for non-contract employees. Loss also asked the board to authorize with-in grade increases for eligible key employees on their increase eligibility date up to the maximum allowed, which is 3%. The increase would be discretionary and based on performance.

Cook moved to approve the key employee compensation. Hanson seconded. Motion carried unanimously

ELECTION OF OFFICERS

Junge asked for nominations for chair and vice chair. Cook nominated Sherrae Hanson as chair and John Quinn as vice chair.

Rathje moved to approve the nominations for chair and vice chair. Cook seconded. Motion carried unanimously.

Strawn thanked Mary Junge for her service as the chair during the last year.

ADJOURNMENT

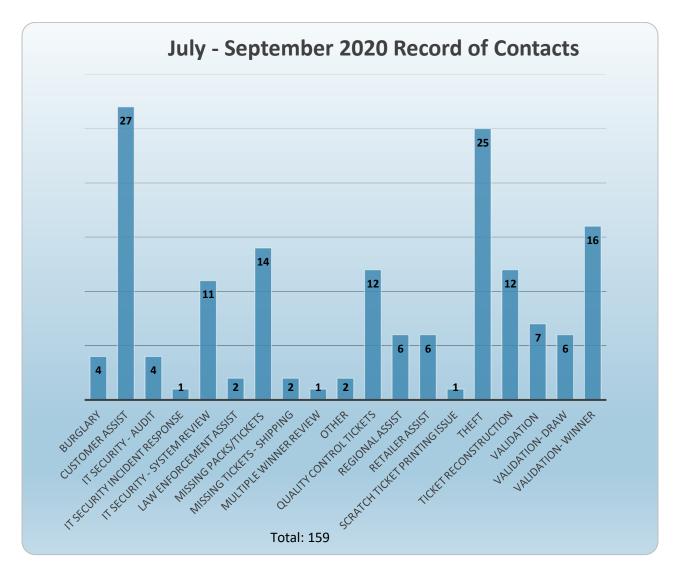
Hanson moved to adjourn. Rathje seconded. Motion carried unanimously.

Meeting adjourned at 11:33 a.m.



Board Report Security Division September 29, 2020

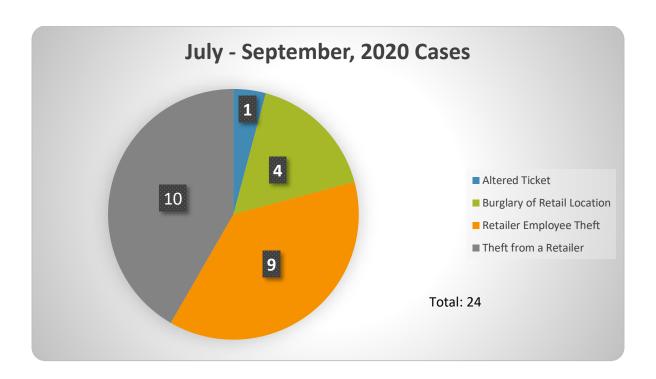




Customer Assist describes instances in which Lottery Security Investigators respond to customer inquiries. The topics are varied, and generally player questions for which they are seeking explanations.

Theft includes any allegation of a theft of Lottery product. Many incidents are unfounded once the issue is investigated and the facts and circumstances are learned. Allegations that have supporting information transition to a case.





Other Duties and Activities;

- Virtual Print Plant visit and audit of scratch ticket printing Pollard
- Drawing and Winner Validation for (6) promotional drawings, Prize Zone/Summer Cash Back Draws
- Conducted 68 compliance/inspection checks on retail outlets, sent follow up letters to all retailers to provide results of the compliance check at their store
- Assist with ticket validation and the claim process to ensure players received their winnings, (mail in and curbside claims process)
- Peace Officer instruction about Lottery Code 99G and Lottery Security Processes at Basic Iowa Law Enforcement Academy, 272 officers trained. Additional training scheduled at Iowa's Regional Law Enforcement Academies for new Peace Officers.



IOWA LOTTERY PERFORMANCE MEASURES FY 2020 June 30, 2020

MONTH		JUL	AUG	SEP	OCT	NOV	DEC	JAN	FEB	MAR	APR	MAY	JUN
	_												
Gross Sales	Budget FY 2020	27,830,953	27,365,289	26,627,021	26,302,504	28,450,037	28,689,114	33,302,988	29,867,029	30,902,578	29,029,386	31,232,916	26,900,185
	Actual '20	27,846,491	28,093,920	27,156,818	27,814,584	28,775,272	30,955,509	34,426,107	30,040,444	28,896,281	32,194,176	38,846,931	36,906,960
Prize Expense	Budget FY 2020	16,818,373	16,544,780	16,052,602	16,012,979	17,139,663	17,466,673	19,893,056	18,051,053	18,868,068	17,820,480	18,893,828	16,383,045
	Actual '20	17,579,210	18,081,688	16,760,932	17,241,936	17,559,342	22,137,093	20,486,448	17,786,919	19,476,775	19,973,806	25,928,192	23,304,663
Operating Expenses	Budget FY 2020	1,337,349	1,289,063	1,245,101	1,228,431	1,254,957	1,291,478	1,340,279	1,194,292	1,282,841	1,153,227	1,260,142	1,474,448
Operating Expenses	Actual '20	1,110,516	1,030,009			1,044,839		1,127,198		1,131,397			
	Actual 20	1,110,516	1,030,009	1,057,965	1,130,916	1,044,639	1,112,026	1,127,190	1,040,632	1,131,397	1,096,660	1,022,773	1,598,539
Total Proceeds	Budget FY 2020	5.679.703	5.610.756	5,468,855	5,403,827	5.917.952	5.941.619	7.054.381	6,335,350	6.507.505	6,165,535	6,613,368	5,308,278
	Actual '20	6,009,246	5,494,118	6,310,989	6,563,644	6,756,517	4,206,053	8,710,630	7,999,869	5,040,937	8,195,442	7,713,140	8,528,747
	/ lotadi 20	0,000,210	0, 10 1, 1 10	0,0.0,000	0,000,011	0,100,011	1,200,000	0,1 10,000	7,000,000	0,0 .0,00.	0,100,112	.,,	0,020,1
YEAR TO DATE													
Gross Sales	Budget FY 2020	27,830,953	55,196,242	81,823,263	108,125,767	136,575,804	165,264,918	198,567,906	228,434,935	259,337,513	288,366,899	319,599,815	346,500,000
	Actual '20	27,846,491	55,940,411	83,097,229	110,911,813	139,687,085	170,642,594	205,068,701	235,109,145	264,005,426	296,199,602	335,046,533	371,953,493
Prize Expense	Budget FY 2020	16,818,373	33,363,153	49,415,755	65,428,734	82,568,397	100,035,070	119,928,126	137,979,179	156,847,247	174,667,727	193,561,555	209,944,600
	Actual '20	17,579,210	35,660,898	52,421,830	69,663,766	87,223,108	109,360,201	129,846,649	147,633,568	167,110,343	187,084,149	213,012,341	236,317,004
Operating Evanges	Budget FY 2020	1,337,349	2,626,412	3,871,513	5,099,944	6,354,901	7,646,379	8,986,658	10,180,950	11,463,791	12,617,018	13,877,160	15,351,608
Operating Expenses	· ·												
	Actual '20	1,110,516	2,140,525	3,198,490	4,329,406	5,374,245	6,486,271	7,613,469	8,654,101	9,785,498	10,882,158	11,904,931	13,503,470
Total Proceeds	Budget FY 2020	5,679,703	11,290,459	16,759,314	22,163,141	28,081,093	34,022,712	41,077,093	47,412,443	53,919,948	60,085,483	66,698,851	72,007,129
10.011100000	Actual '20	6,009,246	11,503,364	17,814,353	24,377,997	31,134,514	35,340,567	44,051,197	52,051,066	57,092,003	65,287,445	73,000,585	81,529,332
	/ lotadi 20	3,003,240	11,000,004	17,014,000	2-1,011,001	01,104,014	55,540,507	-1,001,107	32,331,000	37,002,000	30,201,440	70,000,000	01,020,002

	Current Month	Year to Date
Prize Payout - Budget	60.90%	60.59%
Prize Payout - Actual	63.14%	63.53%
Sales - Actual increase (decrease) vs. Budget		7.35%
Proceeds - Actual increase (decrease) vs. Budget		13.22%

IOWA LOTTERY PERFORMANCE MEASURES FY 2020

June 30, 2020		JUL	AUG	SEP	ост	NOV	DEC	JAN	FEB	MAR	APR	MAY	JUN
MONTH													
Gross Sales	Budget FY 2020	27,830,953	27,365,289	26,627,021	26,302,504	28,450,037	28,689,114	33,302,988	29,867,029	30,902,578	29,029,386	31,232,916	26,900,185
	5-year av.	28,230,730	28,677,221	26,174,083	30,888,479	27,511,246	29,879,759	36,344,410	30,223,955	33,568,672	30,081,026	31,314,083	28,261,052
	Actual '19	29,622,964	28,137,578	27,038,517	48,165,957	29,214,539	31,481,092	33,502,349	29,545,718	39,302,500	31,017,140	34,353,518	29,513,678
	Actual '20	27,846,491	28,093,920	27,156,818	27,814,584	28,775,272	30,955,509	34,426,107	30,040,444	28,896,281	32,194,176	38,846,931	36,906,960
Prize Expense	Budget FY 2020	16,818,373	16,544,780	16,052,602	16,012,979	17,139,663	17,466,673	19,893,056	18,051,053	18,868,068	17,820,480	18,893,828	16,383,045
	5-year av.	17,118,529	17,728,279	15,985,193	18,778,135	16,547,897	19,411,886	21,304,430	18,002,281	21,530,012	18,147,385	18,844,789	17,341,579
	Actual '19	18,466,693	17,856,707	17,053,365	28,218,927	18,178,870	21,800,772	19,598,399	17,729,028	24,822,998	18,135,995	20,597,271	19,481,618
	Actual '20	17,579,210	18,081,688	16,760,932	17,241,936	17,559,342	22,137,093	20,486,448	17,786,919	19,476,775	19,973,806	25,928,192	23,304,663
Operating Expenses	Budget FY 2020	1,337,349	1,289,063	1,245,101	1,228,431	1,254,957	1,291,478	1,340,279	1,194,292	1,282,841	1,153,227	1,260,142	1,474,448
	5-year av.	1,076,711	1,056,138	1,014,984	1,086,775	1,079,404	1,126,154	1,088,981	1,006,773	1,049,800	1,040,919	1,153,186	1,296,150
	Actual '19	1,094,102	1,047,192	1,037,029	1,160,083	1,163,937	1,045,381	1,170,765	994,582	988,280	1,085,706	1,175,001	1,302,749
	Actual '20	1,110,516	1,030,009	1,057,965	1,130,916	1,044,839	1,112,026	1,127,198	1,040,632	1,131,397	1,096,660	1,022,773	1,598,539
Total Proceeds	Budget FY 2020	5,679,703	5,610,756	5,468,855	5,403,827	5,917,952	5,941,619	7,054,381	6,335,350	6,507,505	6,165,535	6,613,368	5,308,278
	5-year av.	6,780,600	5,995,830	6,478,537	7,520,987	6,376,205	5,732,730	9,650,569	7,611,725	7,145,284	7,492,669	7,599,075	6,271,305
	Actual '19	7,025,446	5,608,787	5,986,711	13,960,288	6,543,459	5,394,227	8,923,800	7,249,429	8,705,706	8,571,762	9,060,887	5,834,464
	Actual '20	6,009,246	5,494,118	6,310,989	6,563,644	6,756,517	4,206,053	8,710,630	7,999,869	5,040,937	8,195,442	7,713,140	8,528,747
YEAR TO DATE	ſ												
	ļ												
Gross Sales	Budget FY 2020	27,830,953	55,196,242	81,823,263	108,125,767	136,575,804	165,264,918	198,567,906	228,434,935	259,337,513	288,366,899	319,599,815	346,500,000
	5-year av.	28,230,730	56,907,951	83,082,034	113,970,513	141,481,759	171,361,518	207,705,928	237,929,883	271,498,555	301,579,581	332,893,664	361,154,716
	Actual '19	29,622,964	57,760,542	84,799,059	132,965,016	162,179,555	193,660,647	227,162,996	256,708,714	296,011,214	327,028,354	361,381,872	390,895,550
	Actual '20	27,846,491	55,940,411	83,097,229	110,911,813	139,687,085	170,642,594	205,068,701	235,109,145	264,005,426	296,199,602	335,046,533	371,953,493
Prize Expense	Budget FY 2020	16,818,373	33,363,153	49,415,755	65,428,734	82,568,397	100,035,070	119,928,126	137,979,179	156,847,247	174,667,727	193,561,555	209,944,600
	5-year av.	17,118,529	34,846,808	50,832,001	69,610,136	86,158,033	105,569,919	126,874,349	144,876,630	166,406,642	184,554,027	203,398,816	220,740,395
	Actual '19	18,466,693	36,323,400	53,376,765	81,595,692	99,774,562	121,575,334	141,173,733	158,902,761	183,725,759	201,861,754	222,459,025	241,940,643
	Actual '20	17,579,210	35,660,898	52,421,830	69,663,766	87,223,108	109,360,201	129,846,649	147,633,568	167,110,343	187,084,149	213,012,341	236,317,004
Operating Expenses	Budget FY 2020	1,337,349	2,626,412	3,871,513	5,099,944	6,354,901	7,646,379	8,986,658	10,180,950	11,463,791	12,617,018	13,877,160	15,351,608
	5-year av.	1,076,711	2,132,849	3,147,833	4,234,608	5,314,012	6,440,166	7,529,147	8,535,920	9,585,720	10,626,639	11,779,825	13,075,975
	Actual '19	1,094,102	2,141,294	3,178,323	4,338,406	5,502,343	6,547,724	7,718,489	8,713,071	9,701,351	10,787,057	11,962,058	13,264,807
	Actual '20	1,110,516	2,140,525	3,198,490	4,329,406	5,374,245	6,486,271	7,613,469	8,654,101	9,785,498	10,882,158	11,904,931	13,503,470
Total Proceeds	Budget FY 2020	5,679,703	11,290,459	16,759,314	22,163,141	28,081,093	34,022,712	41,077,093	47,412,443	53,919,948	60,085,483	66,698,851	72,007,129
	5-year av.	6,780,600	12,776,430	19,254,967	26,775,954	33,152,159	38,884,889	48,535,458	56,147,183	63,292,467	70,785,136	78,384,211	84,655,516
	Actual '19	7,025,446	12,634,233	18,620,944	32,581,232	39,124,691	44,518,918	53,442,718	60,692,147	69,397,853	77,969,615	87,030,502	92,864,966
	Actual '20	6,009,246	11,503,364	17,814,353	24,377,997	31,134,514	35,340,567	44,051,197	52,051,066	57,092,003	65,287,445	73,000,585	81,529,332

	Current Month	Year to Date
Prize Payout - Budget	60.90%	60.59%
Prize Payout - 5-Year Average	61.36%	61.12%
Prize Payout - Actual	63.14%	63.53%
Sales - Actual increase (decrease) vs. 5-Year Average		2.99%
Proceeds - Actual increase (decrease) vs. 5-Year Average	e	(3.69%)
Sales - Actual increase (decrease) vs. Budget		7.35%
Proceeds - Actual increase (decrease) vs. Budget		13.22%
` , ,		

IOWA LOTTERY AUTHORITY

Statement of Net Position Tuesday, June 30, 2020

FINAL

	Year-to-date 6/30/2020	Year-to-date 6/30/2019
Assets	0/30/2020	0/30/2019
Current assets:		
Cash	\$ 28,425,418.88	\$ 27,107,365.42
Cash on hand	600.00	600.00
Restricted assets - cash	728,548.00	735,598.20
Prepaid expense	37,483.42	265,664.06
Interest receivable	30,610.43	78,929.21
Accounts receivable, net	4,971,334.20	3,726,203.27
Ticket inventories	2,864,500.89	2,778,505.53
Investment in prize annuities	25,576.21	25,614.76
Total current assets	37,084,072.03	34,718,480.45
Noncurrent assets:		
Prize reserve	4,880,247.23	5,757,962.63
Investment in prize annuities	400,334.68	428,791.91
Capital assets, net	7,042,248.46	7,370,438.04
Total noncurrent assets	12,322,830.37	13,557,192.58
Total assets	49,406,902.40	48,275,673.03
Deferred Outflows of Resources	1,480,560.13	1,760,922.39
Liabilities		
Current liabilities:		
Multi-State Prize Payable	994,338.39	1,611,201.22
Mega Millions Prize Payable	492,336.52	716,195.52
Pick 4 Prize Payable	301,990.70	56,775.20
Pick 3 Prize Payable	102,738.70	85,717.20
Lucky for Life Prize Payable	149,847.00	130,814.00
Lucky for Life Prize Reserve	812,793.98	531,906.63
Lucky for Life Due To (From)	312,239.13	161,075.09
Lucky for Life Low Tier Due To (From) UNCLAIMED	6,145.56	(25,756.75)
Lotto America Prize Payable	172,104.00	233,764.50
Unclaimed Prize Liability	2,061,036.44	316,027.80
InstaPlay Prize Payable	222,312.36	48,015.00
Retailer/Other Deposits	12,500.00	10,000.00
Annuity Prizes Payable	25,576.21	25,614.76
Accounts payable and accruals	879,245.49	1,114,210.17
Unearned revenue	350,564.94	270,693.44
Salary and benefits payable	103,415.20	492,887.12
Compensated absences and OPEB	999,062.76	866,085.15
State withholding payable	97,808.78	85,366.88
Federal withholding payable	80,637.40	52,800.00
Proceeds due to state causes	24,437,329.37	23,467,112.66
Total current liabilities	32,614,022.93	30,250,505.59
Long-term liabilities:		
Accounts payable and accruals	33,508.00	42,797.00
Net pension liability	5,525,227.00	6,310,618.00
Prize reserve	4,880,247.23	5,757,962.63
Compensated absences and OPEB	2,018,992.21	2,041,074.13
Annuity prizes payable	400,334.68	428,791.91
Total long-term liabilities	12,858,309.12	14,581,243.67
Total liabilities	45,472,332.05	44,831,749.26
Deferred Inflows of Resources	1,165,776.37	402,190.71
Net Position		
Net investment in capital assets	7,042,248.46	7,370,438.04
Unrestricted	(2,792,894.35)	(2,567,782.59)
Total net position	4,249,354.11	4,802,655.45
	,= := ,= •	,===,3003

IOWA LOTTERY AUTHORITY

Statement of Revenues, Expenses and Changes in Net Position For the Twelve Months Ending Tuesday, June 30, 2020

FINAL

	Month ended 6/30/2020	Month ended 6/30/2019	Year-to-date 6/30/2020	Year-to-date 6/30/2019
Operating revenues:				
Instant-scratch ticket sales	\$27,335,438.05	\$19,937,435.00	\$262,447,704.05	\$250,642,094.00
InstaPlay sales	1,755,679.00	693,770.00	16,279,705.00	11,876,560.00
Pick 3 sales	831,116.50	650,960.00	8,502,502.50	7,871,469.00
Powerball sales	2,310,840.00	3,709,072.00	36,428,042.50	54,833,068.00
Mega Millions Sales	2,152,208.00	1,995,942.00	20,433,854.00	36,322,749.00
Pick 4 sales	491,907.00	368,640.50	4,950,001.50	4,292,190.00
Lucky for Life sales	484,382.00	401,278.00	5,335,530.00	5,427,678.00
Lotto America sales	489,304.00	821,598.00	6,751,811.00	8,753,137.00
Pull-tab sales	1,056,085.73	934,982.99	10,824,343.58	10,876,605.58
Application fees	200.00	125.00	3,750.00	3,775.00
Other	261.53	473.28	7,436.16	55,515.72
Total operating revenues	36,907,421.81	29,514,276.77	371,964,680.29	390,954,841.30
Operating expenses:				
Scratch ticket prizes	17,760,453.00	12,997,144.00	174,595,972.38	166,890,489.22
InstaPlay prizes	1,327,388.19	442,718.14	11,659,100.20	8,255,637.73
Pick 3 prizes	498,669.90	390,576.00	5,101,501.50	4,670,681.40
Powerball prizes	1,155,447.00	1,855,300.00	18,219,035.00	25,500,970.59
Mega Millions prizes	1,076,104.00	997,971.00	10,216,927.00	18,473,201.19
Hot Lotto prizes	· · · -	-	· · · · · -	(46,872.00)
Pick 4 prizes	295,144.20	221,184.30	3,237,775.50	2,553,524.00
All or Nothing prizes	· -	354,445.99	· · · · ·	(89.00)
Lucky for Life prizes	287,885.00	224,412.14	3,147,140.86	3,111,848.00 [°]
Lotto America prizes	244,652.00	410,799.00	3,375,905.50	4,300,352.50
Pull-tab prizes	658,920.01	587,067.19	6,763,647.11	6,805,265.67
VIP Club prize expense	-	1,000,000.00	-	1,315,879.79
Promotional prize expense	-	0.34	-	109,753.45
Advertising/publicity	459,142.63	670,359.05	6,780,551.12	7,276,922.82
Retailer compensation expense	2,437,425.38	1,907,139.58	24,314,333.78	25,447,738.90
Ticket expense	272,037.24	270,167.62	3,242,458.97	3,284,663.35
Vendor compensation expense	605,847.15	460,552.74	6,058,062.82	6,356,385.10
Salary and benefits	1,349,997.86	1,026,003.54	10,861,223.23	10,459,454.27
Travel	6,615.37	21,095.37	231,956.74	261,529.07
Supplies	8,971.37	5,884.80	94,246.92	106,008.94
Printing	(56.00)	412.50	1,402.06	3,767.44
Postage	1,516.45	233.22	7,097.17	5,457.67
Communications	20,449.73	41,970.32	188,930.32	202,354.84
Rentals	26,665.44	26,146.50	318,203.78	310,279.66
Utilities	9,864.10	9,933.75	92,719.11	95,043.25
Professional fees	27,042.89	12,655.65	169,264.87	162,022.57
Vending machine maintenance	21,504.00	21,168.00	257,040.00	253,415.77
Outside services and repairs	93,861.80	71,467.77	870,281.86	828,179.92
Data processing	10,012.31	10,461.87	125,918.37	109,068.85
Equipment	13,804.89	44,101.00	392,535.42	512,247.17
Reimbursement to other state agencies	76,572.39	47,474.05	479,617.68	457,598.31
Depreciation	36,326.24	42,684.82	481,222.88	541,020.46
Other	(2,672.67)	5,336.75	56,127.11	63,061.01
MUSL/Lotto administrative expense	2,839.77	5,569.59	33,596.03	71,544.34
Total operating expenses	28,782,431.64	24,182,436.59	291,373,795.29	298,748,406.25
Operating income	8,124,990.17	5,331,840.18	80,590,885.00	92,206,435.05
Non-operating revenue (expenses):				
Proceeds to state causes	(8,528,746.91)	(5,834,464.13)	(81,529,331.94)	(92,864,964.71)
Interest income	42,800.91	96,371.40	383,498.17	495,974.33
Gain (Loss) on disposal of capital assets	-	3,653.00	1,647.43	15,017.08
Net non-operating revenues (expenses)	(8,485,946.00)	(5,734,439.73)	(81,144,186.34)	(92,353,973.30)
Change in net position	(360,955.83)	(402,599.55)	(553,301.34)	(147,538.25)
	(555,555.55)	(102,000.00)	(000,001.01)	(111,500.20)
Net position beginning of period	4,610,309.94	5,205,255.00	4,802,655.45	4,950,193.70
Net position end of period	4,249,354.11	4,802,655.45	4,249,354.11	4,802,655.45
1 1	, -1	, 1	, ,,,,,,,,,,,,,,,,,,,,,,,,,,,,,,,,,,,,,	, ,

IOWA LOTTERY AUTHORITY STATEMENT OF REVENUES, EXPENSES AND CHANGES IN NET POSITION FOR FISCAL YEARS 2016 THROUGH 2020 FINAL

	Fiscal Year 2020	Fiscal Year 2019	Fiscal Year 2018	Fiscal Year 2017	Fiscal Year 2016
OPERATING REVENUES					
Instant-scratch ticket sales	262,447,704	250,642,094	244,260,964	237,617,703	233,681,884
Instaplay sales	16,279,705	11,876,560	9,733,769	5,820,274	-
Pick 3 sales	8,502,502	7,871,469	7,705,163	7,318,686	7,376,766
Powerball sales	36,428,043	54,833,068	58,471,047	54,292,902	74,851,133
Mega Millions sales	20,433,854	36,322,749	21,293,740	14,957,109	16,401,018
Hot Lotto sales	-	-	3,761,425	8,210,714	8,827,600
Pick 4 sales	4,950,001	4,292,190	4,341,103	3,946,273	3,554,719
All or Nothing sales	-	-	-	3,186,443	3,989,479
Lucky for Life sales	5,335,530	5,427,678	5,600,490	5,599,966	3,154,994
Lotto America sales	6,751,811	8,753,137	4,872,494	-	-
Pull-tab sales	10,824,344	10,876,605	10,916,692	11,292,740	15,073,332
Application fees	3,750	3,775	3,725	3,600	4,175
Other revenue	7,436	55,516	8,135	18,841	33,065
Total operating revenues	371,964,680	390,954,841	370,968,747	352,265,251	366,948,164
OPERATING EXPENSES					
Scratch ticket prize expense	174,595,972	166,890,489	160,144,268	155,043,947	151,760,771
Instaplay prize expense	11,659,100	8,255,638	6,351,026	3,781,706	· · ·
Pick 3 prize expense	5,101,502	4,670,681	4,567,778	4,261,970	4,369,699
Powerball prize expense	18,219,035	25,500,971	28,512,041	25,876,220	36,729,336
Mega Millions prize expense	10,216,927	18,473,201	10,764,359	7,351,575	7,975,529
Hot Lotto prize expense	-	(46,872)	1,782,452	4,000,053	4,223,018
Pick 4 prize expense	3,237,775	2,553,524	2,519,312	2,367,036	2,082,846
All or Nothing prize expense	-,,	(89)	(31,061)	1,882,220	2,363,459
Monopoly Millionaires' Club prize expense	_	-	-	-,,	(21,052)
Lucky for Life prize expense	3,147,141	3,111,848	3,305,691	3,521,940	2,525,899
Lotto America prize expense	3,375,906	4,300,353	2,436,247	-	2,020,055
Pull-tab prize expense	6,763,647	6,805,266	6,826,208	7,056,494	9,422,428
VIP Club prize expense	-	1,315,880	197,001	252,465	168,607
Promotional prize expense	_	109,753	115,750	224,943	166,862
Advertising/Publicity	6,780,551	7,276,923	7,162,018	6,592,552	6,822,152
Retailer compensation expense	24,314,334	25,447,739	24,213,812	22,914,755	24,560,885
Ticket expense	3,242,459	3,284,663	3,170,682	3,264,975	3,242,036
Vendor compensation expense	6,058,063	6,356,385	8,227,403	7,183,035	7,597,516
Salary and benefits	10,861,223	10,459,454	10,936,612	10,714,712	9,977,828
Travel	231,957	261,529	256,766	278,279	281,549
Supplies	94,247	106,009	157,977	109,650	133,164
Printing	1,402	3,767	10,088	3,202	8,390
Postage	7,097	5,458	5,561	5,817	6,636
Communications	188,930	202,355	170,146	253,908	263,414
Rentals	318,204	310,280	305,225	304,714	309,412
Utilities	92,719	95,043	95,756	90,824	87,942
Professional fees	169,265	162,023	157,930	191,334	183,403
Vending machine maintenance	257,040	253,416	294,907	526,285	598,962
Outside services & repairs	870,282	828,180	827,274	791,219	825,169
Data processing	125,918	109,069	94,977	117,021	122,421
Equipment	392,535	512,247	610,777	1,071,249	655,521
Reimbursement to other	372,333	312,247	010,777	1,071,247	033,321
state agencies	479,618	457,598	440,449	427.884	430,088
Depreciation Depreciation	481,223	541,020	546,260	460,967	333,223
Other	56,126	63,061	57,647	68,936	56,016
MUSL administrative expense	33,596	71,544	8,056	154,543	127,705
Total operating expenses	291,373,794	298,748,406	285,241,395	271,146,430	278,390,834
Operating income (loss)	80,590,886	92,206,435	85,727,352	81,118,821	88,557,330

IOWA LOTTERY AUTHORITY STATEMENT OF REVENUES, EXPENSES AND CHANGES IN NET POSITION FOR FISCAL YEARS 2016 THROUGH 2020 FINAL

	Fiscal Year 2020	Fiscal Year 2019	Fiscal Year 2018	Fiscal Year 2017	Fiscal Year 2016
Non-operating revenues (expenses)					
Proceeds to state causes**	(81,529,332)	- (00.264.065)	-	-	(05.504.610)
State General Fund	-	(90,364,965)	(84,596,200)	(78,274,727)	(85,524,619)
Veterans Trust Fund	202.400	(2,500,000)	(2,500,000)	(2,500,000)	(2,500,000)
Interest income	383,498	495,974	313,694	182,107	194,873
Gain (Loss) on disposal of capital assets	1,647	15,017	(139,572)	(722,748)	28,156
Net non-operating revenues(expenses)	(81,144,187)	(92,353,974)	(86,922,078)	(81,315,368)	(87,801,590)
Change in net position	(553,301)	(147,539)	(1,194,726)	(196,547)	755,740
Net position, beginning of period, as restated*	4,802,655	4,950,194	6,144,920	6,554,077	5,798,338
Net position, end of period	4,249,354	4,802,655	4,950,194	6,357,530	6,554,077

^{*} beginning Net Position was restated in FY 2018 due to implementation of GASB 75, Accounting and Financial Reporting for Postemployment Benefits Other Than Pensions

^{**} beginning in FY20, proceeds are reported as one total

IOWA LOTTERY PERFORMANCE MEASURES FY 2020 August 31, 2020

MONTH		JUL	AUG	SEP	OCT	NOV	DEC	JAN	FEB	MAR	APR	MAY	JUN
Gross Sales	Budget FY 2021 Actual '21	27,772,000 35,877,538	27,953,000 32,785,001	25,424,000	31,328,500	26,772,000	29,323,000	36,479,500	29,870,500	33,188,500	29,115,500	30,819,500	27,807,000
Prize Expense	Budget FY 2021 Actual '21	16,816,277 22,153,996	16,896,090 20,849,533	15,470,753	18,637,975 -	16,412,482 -	17,886,699 -	21,734,005	18,166,822	20,210,922	17,979,455 -	18,831,663 -	16,957,580
Operating Expenses	Budget FY 2021 Actual '21	1,320,537 1,057,133	1,232,134 1,062,290	1,272,793 -	1,285,539 -	1,246,693	1,345,992 -	1,244,642 -	1,193,006	1,331,215 -	1,268,539 -	1,282,156 -	1,353,173
Total Proceeds	Budget FY 2021 Actual '21	5,823,049 9,181,924	5,149,104 6,774,387	5,563,643 -	6,458,880	5,475,762 -	4,923,159 -	8,287,724 -	6,536,803	6,136,233 -	6,434,560	6,525,940 -	5,385,674
YEAR TO DATE	l												
Gross Sales	Budget FY 2021 Actual '21	27,772,000 35,877,538	55,725,000 68,662,539	81,149,000	112,477,500	139,249,500	168,572,500	205,052,000	234,922,500	268,111,000	297,226,500	328,046,000	355,853,000
Prize Expense	Budget FY 2021 Actual '21	16,816,277 22,153,996	33,712,367 43,003,529	49,183,120	67,821,095 -	84,233,577 -	102,120,276 -	123,854,281 -	142,021,103	162,232,025 -	180,211,480 -	199,043,143	216,000,723
Operating Expenses	Budget FY 2021 Actual '21	1,320,537 1,057,133	2,552,671 2,119,423	3,825,464	5,111,003	6,357,696 -	7,703,688 -	8,948,330 -	10,141,336 -	11,472,551 -	12,741,090	14,023,246	15,376,419
Total Proceeds	Budget FY 2021 Actual '21	5,823,049 9,181,924	10,972,153 15,956,311	16,535,796	22,994,676	28,470,438	33,393,597	41,681,321	48,218,124	54,354,357 -	60,788,917	67,314,857 -	72,700,531

	Current Month	Year to Date
Prize Payout - Budget	60.44%	60.50%
Prize Payout - Actual	63.59%	62.63%
Sales - Actual increase (decrease) vs. Budget		23.22%
Proceeds - Actual increase (decrease) vs. Budget		45.43%

IOWA LOTTERY PERFORMANCE MEASURES FY 2021 August 31, 2020

August 31, 2020	_	JUL	AUG	SEP	ОСТ	NOV	DEC	JAN	FEB	MAR	APR	MAY	JUN
MONTH													
Gross Sales	Budget FY 2021	27,772,000	27,953,000	25,424,000	31,328,500	26,772,000	29,323,000	36,479,500	29,870,500	33,188,500	29,115,500	30,819,500	27,807,000
	5-year av.	28,909,745	29,312,375	26,699,784	31,123,852	28,159,420	30,704,090	37,086,272	29,466,602	33,757,889	31,145,692	33,530,516	30,695,695
	Actual '20	27,846,491	28,093,920	27,156,818	27,814,584	28,775,272	30,955,509	34,426,107	30,040,444	28,896,281	32,194,176	38,846,931	36,906,960
	Actual '21	35,877,538	32,785,001	-	-	-	-	-	-	-	-	-	-
Prize Expense	Budget FY 2021	16,816,277	16,896,090	15,470,753	18,637,975	16,412,482	17,886,699	21,734,005	18,166,822	20,210,922	17,979,455	18,831,663	16,957,580
	5-year av.	17,703,509	18,251,671	16,405,033	19,038,577	16,985,912	20,365,393	21,755,231	17,603,095	21,982,406	18,974,262	20,594,988	18,967,262
	Actual '20	17,579,210	18,081,688	16,760,932	17,241,936	17,559,342	22,137,093	20,486,448	17,786,919	19,476,775	19,973,806	25,928,192	23,304,663
	Actual '21	22,153,996	20,849,533										
Operating Expenses	Budget FY 2021	1,320,537	1,232,134	1,272,793	1,285,539	1,246,693	1,345,992	1,244,642	1,193,006	1,331,215	1,268,539	1,282,156	1,353,173
	5-year av.	1,090,471	1,071,667	1,030,775	1,099,078	1,097,187	1,091,716	1,103,912	1,016,971	1,060,368	1,054,879	1,154,536	1,434,118
	Actual '20	1,110,516	1,030,009	1,057,965	1,130,916	1,044,839	1,112,026	1,127,198	1,040,632	1,131,397	1,096,660	1,022,773	1,598,539
	Actual '21	1,057,133	1,062,290	-	-	-	-	-	-	-	-	-	-
Total Proceeds	Budget FY 2021	5,823,049	5,149,104	5,563,643	6,458,880	5,475,762	4,923,159	8,287,724	6,536,803	6,136,233	6,434,560	6,525,940	5,385,674
Total Froceds	5-year av.	6,845,977	6,301,169	6,275,263	7,561,043	6,605,298	5,680,813	9,887,228	7,431,415	6,857,904	7,739,735	7,913,614	6,958,510
	Actual '20	6,009,246	5,494,118	6,310,989	6,563,644	6,756,517	4,206,053	8,710,630	7,999,869	5,040,937	8,195,442	7,713,140	8,528,747
	Actual '21	9,181,924	6,774,387	0,010,000	0,000,011	0,100,011	1,200,000	0,7 10,000	1,000,000	0,0.10,001	0,100,112	7,7.10,7.10	0,020,7 17
YEAR TO DATE	7												
TEAR TO DATE	1												
Gross Sales	Budget FY 2021	27,772,000	55,725,000	81,149,000	112,477,500	139,249,500	168,572,500	205,052,000	234,922,500	268,111,000	297,226,500	328,046,000	355,853,000
	5-year av.	28,909,745	58,222,120	84,921,904	116,045,756	144,205,176	174,909,266	211,995,538	241,462,140	275,220,029	306,365,721	339,896,237	370,591,932
	Actual '20	27,846,491	55,940,411	83,097,229	110,911,813	139,687,085	170,642,594	205,068,701	235,109,145	264,005,426	296,199,602	335,046,533	371,953,493
	Actual '21	35,877,538	68,662,539	-	-	-	-	-	-	-	-	-	-
Prize Expense	Budget FY 2021	16,816,277	33,712,367	49,183,120	67,821,095	84,233,577	102,120,276	123,854,281	142,021,103	162,232,025	180,211,480	199,043,143	216,000,723
	5-year av.	17,703,509	35,955,180	52,360,213	71,398,790	88,384,702	108,750,095	130,505,326	148,108,421	170,090,827	189,065,089	209,660,077	228,627,339
	Actual '20	17,579,210	35,660,898	52,421,830	69,663,766	87,223,108	109,360,201	129,846,649	147,633,568	167,110,343	187,084,149	213,012,341	236,317,004
	Actual '21	22,153,996	43,003,529										
Operating Expenses	Budget FY 2021	1,320,537	2,552,671	3,825,464	5,111,003	6,357,696	7,703,688	8,948,330	10,141,336	11,472,551	12,741,090	14,023,246	15,376,419
	5-year av.	1,090,471	2,162,138	3,192,913	4,291,991	5,389,178	6,480,894	7,584,806	8,601,777	9,662,145	10,717,024	11,871,560	13,305,678
	Actual '20	1,110,516	2,140,525	3,198,490	4,329,406	5,374,245	6,486,271	7,613,469	8,654,101	9,785,498	10,882,158	11,904,931	13,503,470
	Actual '21	1,057,133	2,119,423	-	-	-	-	-	-	-	-	-	-
Total Proceeds	Budget FY 2021	5,823,049	10,972,153	16,535,796	22,994,676	28,470,438	33,393,597	41,681,321	48,218,124	54,354,357	60,788,917	67,314,857	72,700,531
	5-year av.	6,845,977	13,147,146	19,422,409	26,983,452	33,588,750	39,269,563	49,156,791	56,588,206	63,446,110	71,185,845	79,099,459	86,057,969
	Actual '20	6,009,246	11,503,364	17,814,353	24,377,997	31,134,514	35,340,567	44,051,197	52,051,066	57,092,003	65,287,445	73,000,585	81,529,332
	Actual '21	9,181,924	15,956,311	, , , , , , , , , , , , , , , , , ,	,,		,,50		,,	- ,,	-		
	. 101441 21	5,151,524	.0,000,011										

	Current Month	Year to Date
Prize Payout - Budget	60.44%	60.50%
Prize Payout - 5-Year Average	62.27%	61.76%
Prize Payout - Actual	63.59%	62.63%
Sales - Actual increase (decrease) vs. 5-Year Average		17.93%
Proceeds - Actual increase (decrease) vs. 5-Year Average	е	21.37%
Sales - Actual increase (decrease) vs. Budget		23.22%
Proceeds - Actual increase (decrease) vs. Budget		45.43%

IOWA LOTTERY AUTHORITY Statement of Revenues, Expenses and Changes in Net Position For the One Month Ending Friday, July 31, 2020

	Month ended 7/31/2020	Month ended 7/31/2019
Operating revenues:		
Instant-scratch ticket sales	\$25,387,139.00	\$19,230,193.00
InstaPlay sales	2,618,685.00	796,437.00
Pick 3 sales	821,562.00	657,361.00
Powerball sales	2,827,612.00	3,125,069.00
Mega Millions Sales	1,511,335.00	1,550,117.00
Pick 4 sales	499,005.50	396,139.00
Lucky for Life sales	483,588.00	454,308.00
Lotto America sales	561,880.00	645,253.00
Pull-tab sales	1,166,731.99	991,614.49
Application fees	275.00	175.00
Other	505.90	596.34
Total operating revenues	35,878,319.39	27,847,262.83
Operating expenses:		
Scratch ticket prizes	15,923,324.00	12,867,266.00
InstaPlay prizes	1,973,669.96	527,366.61
Pick 3 prizes	492,937.20	394,416.60
Powerball prizes	1,413,875.00	1,564,078.00
Mega Millions prizes	755,667.50	775,058.50
Pick 4 prizes	299,403.30	237,683.40
Lucky for Life prizes	287,412.00	270,010.17
Lotto America prizes	280,940.00	322,626.50
Pull-tab prizes	726,766.57	620,704.57
Advertising/publicity	480,261.74	487,436.46
Retailer compensation expense	2,347,728.96	1,806,769.81
Ticket expense	261,724.62	246,796.45
Vendor compensation expense	503,852.74	455,580.92
Salary and benefits	874,514.26	906,282.77
Travel	10,168.76	23,616.22
Supplies	7,674.08	6,278.22
Printing	168.00	184.80
Postage	333.12	264.62
Communications	13,354.60	13,813.97
Rentals	26,609.13	26,509.12
Utilities	8,369.11	8,525.11
Professional fees	8,446.50	11,009.25
Vending machine maintenance	21,504.00	21,168.00
Outside services and repairs	66,600.96	74,086.60
Data processing	10,499.30	9,935.02
Equipment	20,049.65	21,161.13
Reimbursement to other state agencies	29,761.41	32,165.37
Depreciation	36,322.88	42,753.90
Other	4,338.03	5,219.79
MUSL/Lotto administrative expense	10,056.38	2,761.58
Total operating expenses	26,896,333.76	21,781,529.46
Operating income	8,981,985.63	6,065,733.37
Non-operating revenue (expenses):	0,901,900.00	0,000,733.37
Proceeds to state causes	(0.191.022.62)	(6,000,245,51)
	(9,181,923.63)	(6,009,245.51)
Net non-operating revenues (expenses)	(9,181,923.63)	(6,009,245.51)
Change in net position	(199,938.00)	56,487.86
Not position boginning of pariod	A 210 624 77	1 000 GEE 1E
Net position beginning of period	4,218,631.77	4,802,655.45
Net position end of period	4,018,693.77	4,859,143.31

IOWA LOTTERY AUTHORITY Statement of Revenues, Expenses and Changes in Net Position For the Two Months Ending Monday, August 31, 2020

	Month ended	Month ended	Year-to-date	Year-to-date
Operating revenues:	8/31/2020	8/31/2019	8/31/2020	8/31/2019
Instant-scratch ticket sales	\$ 23,530,612.00	\$ 19,731,624.00	\$ 48,917,751.00	\$ 38,961,817.00
InstaPlay sales	2,149,952.00	835,963.00	4,768,637.00	1,632,400.00
Pick 3 sales	751,733.00	669,729.50	1,573,295.00	1,327,090.50
Powerball sales	2,897,916.00	3,117,264.50	5,725,528.00	6,242,333.50
Mega Millions Sales	1,122,399.00	1,412,496.00	2,633,734.00	2,962,613.00
Pick 4 sales	449,859.50	380,429.50	948,865.00	776,568.50
Lucky for Life sales	467,716.00	457,166.00	951,304.00	911,474.00
Lotto America sales	542,139.00	544,877.00	1,104,019.00	1,190,130.00
Pull-tab sales	872,674.26	944,370.71	2,039,406.25	1,935,985.20
Application fees	300.00	225.00	575.00	400.00
Other	253.46	406.75	759.36	1,003.09
Total operating revenues	32,785,554.22	28,094,551.96	68,663,873.61	55,941,814.79
Operating expenses:	32,700,004.22	20,094,551.90	00,003,073.01	55,941,614.79
	15 200 000 50	12 417 204 00	24 242 442 50	26 294 650 00
Scratch ticket prizes	15,390,088.50	13,417,384.00	31,313,412.50	26,284,650.00
InstaPlay prizes	1,633,430.11	638,656.00	3,607,100.07	1,166,022.61
Pick 3 prizes	451,039.80	401,837.70	943,977.00	796,254.30
Powerball prizes	1,449,010.50	1,559,754.50	2,862,885.50	3,123,832.50
Mega Millions prizes	561,199.50	706,248.00	1,316,867.00	1,481,306.50
Pick 4 prizes	269,915.70	228,257.70	569,319.00	465,941.10
Lucky for Life prizes	277,982.00	267,803.31	565,394.00	537,813.48
Lotto America prizes	271,069.50	272,438.50	552,009.50	595,065.00
Pull-tab prizes	545,797.32	589,308.44	1,272,563.89	1,210,013.01
Advertising/publicity	715,698.38	592,849.49	1,195,960.12	1,080,285.95
Retailer compensation expense	2,144,758.44	1,831,893.46	4,492,487.40	3,638,663.27
Ticket expense	257,968.32	275,640.08	519,692.94	522,436.53
Vendor compensation expense	441,712.37	445,121.07	945,565.11	900,701.99
Salary and benefits	877,907.01	810,572.73	1,752,421.27	1,716,855.50
Travel	10,508.16	26,566.36	20,676.92	50,182.58
Supplies	5,506.09	5,041.95	13,180.17	11,320.17
Printing	-	-	168.00	184.80
Postage	676.68	243.55	1,009.80	508.17
Communications	11,498.46	14,174.17	24,853.06	27,988.14
Rentals	26,609.83	26,504.42	53,218.96	53,013.54
Utilities	8,701.51	8,416.52	17,070.62	16,941.63
Professional fees	9,020.55	12,136.00	17,467.05	23,145.25
Vending machine maintenance	21,504.00	21,168.00	43,008.00	42,336.00
Outside services and repairs	47,728.78	67,060.12	114,329.74	141,146.72
Data processing	10,342.75	13,458.59	20,842.05	23,393.61
Equipment	15,905.08	38,909.29	35,954.73	60,070.42
Reimbursement to other state agencies	32,436.31	30,287.58	62,197.72	62,452.95
Depreciation	37,461.84	44,007.85	73,784.72	86,761.75
Other	5,308.73	4,916.79	9,646.76	10,136.58
MUSL/Lotto administrative expense	10,056.39	2,761.58	20,112.77	5,523.16
Total operating expenses	25,540,842.61	22,353,417.75	52,437,176.37	44,134,947.21
Operating income	7,244,711.61	5,741,134.21	16,226,697.24	11,806,867.58
Non-operating revenue (expenses):				
Proceeds to state causes	(6,774,386.77)	(5,494,117.59)	(15,956,310.40)	(11,503,363.10)
Gain (Loss) on disposal of capital assets	-	725.00	(.0,000,010110)	725.00
Net non-operating revenues (expenses)	(6,774,386.77)	(5,493,392.59)	(15,956,310.40)	(11,502,638.10)
Change in net position	470,324.84	247,741.62	270,386.84	304,229.48
Shango in not position	110,027.07	211,171.02	210,000.04	004,220.40
Net position beginning of period	4,049,416.11	4,859,143.31	4,249,354.11	4,802,655.45
Net position end of period	4,519,740.95	5,106,884.93	4,519,740.95	5,106,884.93
Hot position one of police	7,010,140.00	3,100,004.33	7,013,140.33	3,100,004.33



OFFICE OF AUDITOR OF STATE

STATE OF IOWA

Rob Sand Auditor of State

State Capitol Building Des Moines, Iowa 50319-0004

Telephone (515) 281-5834 Facsimile (515) 281-6518

NEWS RELEASE

	Contact:	mariys Gastor
FOR RELEASE		515/281-5834

Auditor of State Rob Sand today released an agreed-upon procedures (AUP) report on the Lucky for Life game administered by the Iowa Lottery Authority for the period April 1, 2019 through March 31, 2020.

AUP FINDINGS:

Consistent with the prior year, Sand reported no findings related to the procedures performed.


A copy of the agreed-upon procedures report is available for review on the Auditor of State's web site at https://auditor.iowa.gov/reports/audit-reports/.

###

IOWA LOTTERY AUTHORITY

AUDITOR OF STATE'S INDEPENDENT REPORT ON APPLYING AGREED-UPON PROCEDURES

FOR THE PERIOD APRIL 1, 2019 THROUGH MARCH 31, 2020





OFFICE OF AUDITOR OF STATE

STATE OF IOWA

Rob Sand Auditor of State

State Capitol Building Des Moines, Iowa 50319-0004

Telephone (515) 281-5834 Facsimile (515) 281-6518

_____, 2020

Officials of the Iowa Lottery Authority

Dear Officials:

I am pleased to submit to you the agreed-upon procedures (AUP) report for the Iowa Lottery Authority for the period April 1, 2019 through March 31, 2020. The agreed-upon procedures engagement was performed pursuant to the Lucky for Life Licensee Lottery Participation Agreement and in accordance with attestation standards established by the American Institute of Certified Public Accountants.

I appreciate the cooperation and courtesy extended by the officials and employees of the Iowa Lottery Authority throughout the AUP engagement. If I or this office can be of any further assistance, please contact me or my staff at 515-281-5834.

Sincerely,

Rob Sand Auditor of State

Table of Contents

		<u>Page</u>
Officials		3
Auditor of State's Independent on Applying Agreed-Upon Procedures		5-7
	<u>Exhibit</u>	
Draw Activity Report	1	10-17
Set Prize Analysis Report	2	18-19
Cost of Top and Second Prize Report	3	20-23
Staff		24

Officials

Governor

Honorable Kim Reynolds

Director, Department of Management

David Roederer

Director, Legislative Services Agency

Glen P. Dickinson

Iowa Lottery Authority Board of Directors

Term

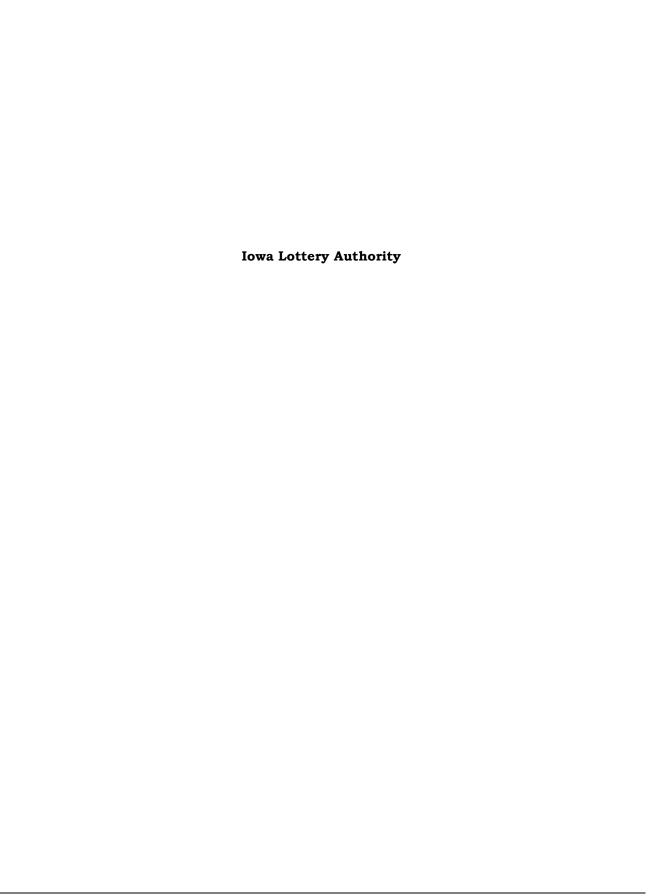
	<u>Expires</u>
Chairperson	April 2020
Vice Chair	April 2022
Member	April 2022
Member	April 2023
Member	April 2023
	Vice Chair Member Member

Ex-Officio Member

Honorable Michael L. Fitzgerald Treasurer of State

Iowa Lottery Authority

Matt Strawn Chief Executive Officer
Michael Conroy Vice President of Finance and Chief
Financial Officer



TOR OF STATE OF TO

OFFICE OF AUDITOR OF STATE

STATE OF IOWA

Rob Sand Auditor of State

State Capitol Building Des Moines, Iowa 50319-0004

Telephone (515) 281-5834 Facsimile (515) 281-6518

Auditor of State's Independent Report on Applying Agreed-Upon Procedures

To the Board Members of the Iowa Lottery Authority:

We have performed the procedures enumerated below, which were agreed to by the Iowa Lottery Authority (Authority) for the period April 1, 2019 through March 31, 2020 in connection with the Lucky for Life game, solely to assist the Authority, the other Party Lotteries (defined as Connecticut Lottery Corporation, Massachusetts State Lottery Commission, Maine State Liquor and Lottery Commission, New Hampshire Lottery Commission, Vermont Lottery Commission, Rhode Island Division of Lotteries, Minnesota State Lottery, Idaho Lottery, D.C. Lottery & Charitable Games Board, Arkansas Scholarship Lottery, Michigan Lottery, Missouri Lottery, South Carolina Education Lottery, Delaware State Lottery, Kentucky Lottery Corporation, Montana Lottery, Ohio Lottery Commission, North Dakota Lottery, North Carolina Education Lottery, Colorado Lottery, Kansas Lottery, Wyoming Lottery, South Dakota Lottery, Nebraska Lottery and Oklahoma Lottery Commission) and the Multi-State Lottery Association with respect to the evaluation of certain financial information associated with the Lucky for Life game. The Authority's management is responsible for the financial information.

This agreed-upon procedures engagement was conducted in accordance with attestation standards established by the American Institute of Certified Public Accountants. The sufficiency of these procedures is solely the responsibility of the Authority. Consequently, we make no representation regarding the sufficiency of the procedures described below, either for the purpose for which this report has been requested or for any other purpose.

The procedures we performed and related results are summarized as follows:

- a. We obtained from the Authority the "Draw Activity" report, the "Set Prize Analysis" report, and the "Cost of Top and Second Prize" report, generated by the Game Administrator, for the period April 1, 2019 through March 31, 2020 and attached those as Exhibits 1 through 3, respectively. We re-performed the mathematical calculations within the schedules and noted no exceptions.
- b. We judgmentally selected five draw dates for the period from April 1, 2019 through March 31, 2020. The dates selected were as follows:
 - 1. Thursday, April 18, 2019
 - 2. Thursday, August 8, 2019
 - 3. Monday, September 23, 2019
 - 4. Thursday, November 21, 2019
 - 5. Monday, March 2, 2020
- c. For each draw date selected in step "b" above, we compared the total amount of sales as shown on the daily sales report produced by the Authority's gaming system and the total amount of sales shown on the related daily sales report produced by Internal Control System ("ICS"), with the balance listed in the "Sales" column for the respective draw date on the "Draw Activity" report shown as Exhibit 1. Amounts agreed and no exceptions were noted.

- d. We recalculated the total dollar amount of the set prizes (tiers 3 through 10), for the draw dates selected in step "b" above, based on the total number of winners from the Authority's gaming system for each prize level and the prize structure of the *Lucky for Life* set prizes. We compared the recalculated expense with the amount listed in the "Actual Set Prizes or Actual Low-Tier Prizes" column for the respective draw date on the "Draw Activity" report shown as Exhibit 1. Amounts agreed and no exceptions were noted.
- e. For each draw date selected in step "b" above, we compared the amount of sales, actual set prizes or actual low-tier prizes and share of set prizes or allocated low-tier prizes shown on the "Draw Activity" report shown as Exhibit 1 to the amounts shown on the Authority's Lucky for Life draw reports. Amounts agreed and no exceptions were noted.
- f. We judgmentally selected two months and obtained the "Expired Prize Allocation Report" distributed by the Game Administrator. The two months selected were July 2019 and October 2019. For each draw in the selected months, we compared the "Expired Prize Allocation Report" obtained from the Game Administrator to the unclaimed prizes report obtained from the Authority's gaming system. Amounts agreed and no exceptions were noted.
- g. We compared the amounts shown as the total of the actual set prizes or actual low-tier prizes and the total of the share of set prizes or allocated low-tier prizes on the "Draw Activity" report shown as Exhibit 1 to the applicable amounts shown on the "Set Prize Analysis" report shown as Exhibit 2. Amounts agreed and no exceptions were noted.
- h. We reviewed the "Draw Activity" report shown as Exhibit 1 for top prize winners, noting there were no top prize winners during the period April 1, 2019 through March 31, 2020; therefore, no procedures were performed.
- i. We selected the second prize winnings listed in the "Second Prize Tier 2" winner's column of the "Draw Activity" report shown as Exhibit 1. For the second prize selected, we compared the "Cost of Second Prizes" reported in the "Cost of Top and Second Prize" report shown as Exhibit 3 to the Authority's cash disbursement check report. Amount agreed and no exceptions were noted.
- j. There have been no annuitized top or second prize settlements for the period April 1, 2019 through March 31, 2020; therefore, no procedures were performed.
- k. We compared the total of the transfers from the Authority to the Game Administrator for settlement of the Actual Set Prize Liability as shown in the Authority's disbursement records to the amounts listed in the "Settlement" columns on the "Set Prize Analysis" report shown as Exhibit 2. Amounts agreed and no exceptions were noted.
- 1. We compared the balance listed as the Authority's payable as of March 31, 2020, for the actual set prizes or actual lower tier prize liability as shown on the "Set Prize Analysis" report shown as Exhibit 2 to the Authority's financial accounting records and to the Lucky for Life draw report. Amounts agreed and no exceptions were noted.
- m. Management of the Authority has informed us that no activity affecting the sales and prize expense for Lucky for Life for the period April 1, 2019 through March 31, 2020 has occurred through the date of this report.

Based on the performance of the procedures described above, no exceptions were noted.

We were not engaged to and did not conduct an examination or review, the objective of which would be the expression of an opinion or conclusion, respectively, on the financial information associated with the Authority's sales and prize expense for *Lucky for Life* for the period April 1, 2019 through March 31, 2020. Accordingly, we do not express such an opinion. Had we performed additional procedures, other matters might have come to our attention that would have been reported to you.

This report, a public record by law, is intended solely for the information and use of the Iowa Lottery Authority, the other Party Lotteries and the Multi-State Lottery Association. This report is not intended to be and should not be used by anyone other than these specified parties.

We would like to acknowledge the many courtesies and assistance extended to us by personnel of the Iowa Lottery Authority during the course of our agreed-upon procedures. Should you have any questions concerning any of the above matters, we shall be pleased to discuss them with you at your convenience.

	Marlys K. Gaston, CPA Deputy Auditor of State
, 2020	



Exhibits

Draw Activity

April 1, 2019 through March 31, 2020

	First Prize	Second Prize						
Draw Date	Tier 1	Tier 2	Tier 3	Tier 4	Tier 5	Tier 6	Tier 7	Tier 8
4/1/2019	-	-	-	5	10	145	120	1,983
4/4/2019	-	-	-	7	7	207	118	2,159
4/8/2019	-	-	1	5	5	122	116	1,780
4/11/2019	-	-	-	1	11	115	98	1,648
4/15/2019	-	-	1	3	10	170	115	2,037
4/18/2019	-	-	-	3	12	128	101	1,882
4/22/2019	-	-	-	1	6	146	95	1,842
4/25/2019	-	-	-	4	9	130	118	1,711
4/29/2019	-	-	-	2	5	160	123	1,857
5/2/2019	-	-	-	4	8	155	97	1,971
5/6/2019	-	-	-	6	8	101	126	1,765
5/9/2019	-	-	-	2	4	116	101	1,661
5/13/2019	-	-	-	6	9	132	116	1,781
5/16/2019	-	-	-	3	7	124	87	1,722
5/20/2019	-	-	-	5	2	119	95	1,755
5/23/2019	-	-	-	2	9	102	82	1,736
5/27/2019	-	-	-	1	5	83	87	1,438
5/30/2019	-	-	-	3	7	123	105	1,780
6/3/2019	-	-	-	5	3	139	112	1,919
6/6/2019	-	-	-	5	8	142	115	2,015
6/10/2019	-	-	-	5	7	130	104	1,750
6/13/2019	-	-	-	2	13	149	124	1,941
6/17/2019	-	-	-	2	10	126	88	1,842
6/20/2019	-	-	-	2	-	103	97	1,597
6/24/2019	-	-	-	2	8	157	107	1,940
6/27/2019	-	-	-	6	10	135	91	1,745
7/1/2019	-	-	-	5	11	139	100	1,944
7/4/2019	-	-	-	4	9	88	86	1,488
7/8/2019	-	-	-	4	7	131	102	1,668
7/11/2019	-	-	-	2	8	128	113	1,683
7/15/2019	-	-	-	4	3	119	92	1,806

Tier 9	Tier 10	Sales	Actual Set Prizes or Actual Low- Tier Prizes	% of All State's Sales	Share of Set Prizes or Allocated Low- Tier Prizes	Due From/ (Due to)
592	938	\$ 58,156	\$ 21,653	2.74%	\$ 22,155	\$ (502)
550	744	53,536	22,293	2.62%	24,878	(2,585)
546	877	56,538	24,214	2.70%	19,172	5,042
589	904	51,912	18,694	2.64%	20,133	(1,439)
536	825	55,840	26,002	2.74%	24,880	1,122
515	811	51,698	19,465	2.60%	19,713	(248)
475	729	54,030	17,687	2.69%	19,586	(1,899)
453	852	51,010	18,959	2.56%	18,635	324
591	918	55,470	20,214	2.66%	21,240	(1,026)
501	826	51,384	19,748	2.50%	21,521	(1,773)
580	983	54,908	20,277	2.57%	20,219	58
492	776	51,782	16,884	2.56%	17,943	(1,059)
500	810	53,506	19,673	2.57%	21,175	(1,502)
449	770	49,496	17,245	2.49%	17,856	(611)
510	788	53,944	17,532	2.63%	18,666	(1,134)
490	755	50,046	17,008	2.55%	18,296	(1,288)
432	829	49,012	15,007	2.66%	16,771	(1,764)
564	859	49,768	18,895	2.54%	20,232	(1,337)
513	849	55,318	19,261	2.64%	21,010	(1,749)
582	847	53,844	20,840	2.73%	21,116	(276)
522	950	56,332	19,432	2.77%	19,497	(65)
563	762	50,778	20,679	2.62%	23,508	(2,829)
514	843	53,850	18,602	2.65%	19,370	(768)
463	742	49,564	15,422	2.58%	16,931	(1,509)
510	764	52,610	19,351	2.64%	20,016	(665)
539	772	49,892	19,232	2.62%	20,216	(984)
581	789	53,220	20,404	2.63%	20,434	(30)
450	737	45,034	16,172	2.48%	16,661	(489)
591	885	50,888	19,110	2.58%	21,941	(2,831)
481	767	48,738	17,988	2.56%	20,082	(2,094)
511	761	51,470	17,458	2.59%	19,391	(1,933)

Draw Activity

April 1, 2019 through March 31, 2020

	First Prize	Second Prize						
Draw Date	Tier 1	Tier 2	Tier 3	Tier 4	Tier 5	Tier 6	Tier 7	Tier 8
7/18/2019	-	-	-	3	2	102	81	1,664
7/22/2019	-	-	-	3	3	127	106	1,694
7/25/2019	-	-	-	2	5	96	82	1,571
7/29/2019	-	-	-	1	6	186	125	1,940
8/1/2019	-	-	-	6	10	140	84	1,795
8/5/2019	-	-	-	3	6	107	100	1,516
8/8/2019	-	-	-	2	2	131	100	1,512
8/12/2019	-	-	-	3	6	152	114	1,827
8/15/2019	-	-	-	4	12	146	98	1,718
8/19/2019	-	-	-	3	11	119	115	1,821
8/22/2019	-	-	-	2	12	131	111	1,736
8/26/2019	-	-	-	3	6	139	92	1,726
8/29/2019	-	-	-	5	10	110	99	1,634
9/2/2019	-	-	-	5	5	144	101	1,733
9/5/2019	-	-	1	4	6	99	104	1,639
9/9/2019	-	-	-	8	6	141	113	1,897
9/12/2019	-	-	-	-	10	106	81	1,646
9/16/2019	-	-	2	-	12	152	138	1,915
9/19/2019	-	-	-	1	5	109	91	1,767
9/23/2019	-	-	1	-	7	133	109	1,839
9/26/2019	-	-	-	3	5	119	81	1,689
9/30/2019	-	-	-	2	13	101	94	1,680
10/3/2019	-	-	-	3	9	101	97	1,506
10/7/2019	-	-	-	4	6	123	87	1,708
10/10/2019	-	-	-	1	5	131	108	1,578
10/14/2019	-	-	-	1	6	123	128	1,715
10/17/2019	-	-	-	3	6	119	112	1,761
10/21/2019	-	-	-	2	8	109	134	1,648
10/24/2019	-	-	-	1	5	119	104	1,651
10/28/2019	-	-	-	6	7	119	110	1,799
10/31/2019	-	-	-	3	12	116	88	1,345

Tier 9	Tier 10	Sales	Actual Set Prizes or Actual Low- Tier Prizes	% of All State's Sales	Share of Set Prizes or Allocated Low- Tier Prizes	Due From/ (Due to)
478	786	48,848	15,969	2.58%	16,203	(234)
494	841	53,056	17,650	2.73%	18,374	(724)
472	776	50,022	15,769	2.66%	17,872	(2,103)
612	871	53,062	20,921	2.71%	24,041	(3,120)
526	757	49,960	19,169	2.59%	19,363	(194)
559	937	52,864	17,790	2.63%	17,802	(12)
393	752	47,940	15,722	2.53%	16,687	(965)
502	794	53,172	19,059	2.69%	21,524	(2,465)
513	721	48,236	19,086	2.54%	21,784	(2,698)
560	820	53,014	19,608	2.70%	20,730	(1,122)
460	783	48,676	18,695	2.57%	20,121	(1,426)
565	812	53,576	18,396	2.70%	19,036	(640)
574	825	49,752	18,821	2.60%	18,620	201
500	723	48,570	18,246	2.59%	18,477	(231)
431	742	50,420	21,751	2.59%	16,727	5,024
542	716	52,314	19,952	2.61%	20,952	(1,000)
485	744	48,342	16,469	2.52%	16,809	(340)
640	895	52,854	31,455	2.66%	21,778	9,677
517	795	49,466	16,988	2.61%	19,684	(2,696)
612	898	52,762	24,216	2.69%	19,780	4,436
478	732	49,554	16,618	2.61%	17,905	(1,287)
510	802	52,606	18,028	2.66%	19,136	(1,108)
456	748	49,084	16,641	2.53%	16,420	221
504	831	52,504	17,807	2.64%	17,478	329
462	719	49,622	16,652	2.63%	16,596	56
605	880	52,122	19,055	2.71%	19,602	(547)
481	692	48,630	17,617	2.60%	19,932	(2,315)
551	851	52,226	18,784	2.69%	19,446	(662)
452	734	48,700	16,531	2.62%	17,295	(764)
609	833	51,964	19,763	2.72%	20,238	(475)
425	694	46,978	16,281	2.57%	15,865	416

Draw Activity

April 1, 2019 through March 31, 2020

	First Prize	Second Prize						
Draw Date	Tier 1	Tier 2	Tier 3	Tier 4	Tier 5	Tier 6	Tier 7	Tier 8
11/4/2019	-	-	-	4	8	126	117	1,942
11/7/2019	-	-	-	3	8	130	93	1,787
11/11/2019	-	-	-	2	4	135	129	1,898
11/14/2019	-	-	-	2	5	132	104	1,793
11/18/2019	-	-	1	4	6	150	106	1,886
11/21/2019	-	-	-	3	8	137	105	1,738
11/25/2019	-	-	-	2	6	128	107	1,828
11/28/2019	-	-	1	4	12	114	84	1,594
12/2/2019	-	-	-	2	6	113	89	1,691
12/5/2019	-	-	-	2	7	146	108	1,759
12/9/2019	-	1	-	6	3	126	100	1,705
12/12/2019	-	-	-	2	6	106	97	1,687
12/16/2019	-	-	-	4	10	128	91	1,855
12/19/2019	-	-	-	1	11	111	119	1,723
12/23/2019	-	-	-	1	8	171	103	1,962
12/26/2019	-	-	-	3	6	122	73	1,506
12/30/2019	-	-	-	3	8	127	122	1,676
1/2/2020	-	-	-	5	9	127	114	1,735
1/6/2020	-	-	-	5	11	131	89	1,888
1/9/2020	-	-	-	2	9	128	98	1,735
1/13/2020	-	-	1	5	5	129	96	1,679
1/16/2020	-	-	-	2	8	114	105	1,735
1/20/2020	-	-	-	4	8	162	135	1,931
1/23/2020	-	-	-	8	11	147	93	1,650
1/27/2020	-	-	-	3	9	168	111	1,974
1/30/2020	-	-	1	3	6	134	91	1,868
2/3/2020	-	-	-	3	2	125	95	1,786
2/6/2020	-	-	-	3	5	97	92	1,520
2/10/2020	-	-	-	3	11	173	100	2,035
2/13/2020	-	-	-	2	4	118	78	1,654
2/17/2020	-	-	-	4	19	162	140	1,943

Tier 9	Tier 10	Sales	Actual Set Prizes or Actual Low- Tier Prizes	% of All State's Sales	Share of Set Prizes or Allocated Low- Tier Prizes	Due From/ (Due to)
547	932	60,954	20,281	3.03%	20,680	(399)
501	753	51,870	18,104	2.76%	18,908	(804)
531	894	52,838	19,381	2.77%	21,475	(2,094)
464	805	48,916	17,773	2.64%	20,941	(3,168)
506	806	53,598	24,268	2.77%	18,761	5,507
515	847	49,822	18,857	2.68%	20,151	(1,294)
596	840	53,450	18,955	2.75%	20,883	(1,928)
446	626	44,738	21,942	2.73%	18,211	3,731
487	777	51,212	16,888	2.68%	17,621	(733)
478	713	48,902	18,067	2.61%	20,994	(2,927)
521	863	49,880	18,363	2.61%	18,296	67
498	739	47,928	16,850	2.56%	17,948	(1,098)
489	841	53,252	18,998	2.73%	19,091	(93)
560	865	50,564	19,034	2.71%	18,746	288
573	845	55,960	20,099	2.77%	21,479	(1,380)
493	683	46,754	15,973	2.60%	16,480	(507)
492	785	52,534	18,510	2.71%	18,199	311
545	855	49,754	19,635	2.60%	21,505	(1,870)
498	812	52,194	19,395	2.62%	19,582	(187)
500	747	50,274	17,953	2.66%	18,591	(638)
509	809	51,348	23,057	2.62%	18,468	4,589
530	766	51,040	17,954	2.68%	18,875	(921)
547	767	49,258	20,758	2.59%	22,925	(2,167)
453	735	48,884	19,123	2.58%	18,379	744
540	770	54,680	20,327	2.75%	23,331	(3,004)
440	742	48,830	22,667	2.57%	19,363	3,304
486	861	53,786	17,493	2.64%	19,668	(2,175)
487	775	50,344	16,172	2.65%	16,799	(627)
515	777	53,518	20,513	2.69%	22,742	(2,229)
470	745	48,962	16,072	2.57%	16,680	(608)
575	758	52,952	22,701	2.67%	19,637	3,064

Draw Activity

April 1, 2019 through March 31, 2020

Draw Date	First Prize Tier 1	Second Prize Tier 2	Tier 3	Tier 4	Tier 5	Tier 6	Tier 7	Tier 8
-	1101 1	1101 2	1101 0					
2/20/2020	-	-	-	3	11	127	86	1,580
2/24/2020	-	-	-	1	4	140	107	1,928
2/27/2020	-	-	-	4	6	115	80	1,677
3/2/2020	-	-	-	6	7	133	93	1,823
3/5/2020	-	-	-	2	2	140	124	1,790
3/9/2020	-	-	-	5	14	116	114	1,812
3/12/2020	-	-	-	3	10	120	94	1,656
3/16/2020	-	-	-	2	11	139	105	1,826
3/19/2020	-	-	-	2	10	116	74	1,514
3/23/2020	-	-	-	4	4	111	85	1,530
3/26/2020	-	-	1	1	2	104	90	1,587
3/30/2020	-	-	-	6	4	118	82	1,662
Total	-	1	11	337	779	13,510	10,736	184,064

Tier 9	Tier 10	Sales	Actual Set Prizes or Actual Low- Tier Prizes	% of All State's Sales	Share of Set Prizes or Allocated Low- Tier Prizes	Due From/ (Due to)
455	793	51,202	17,582	2.66%	16,160	1,422
570	916	55,020	19,143	2.73%	20,739	(1,596)
473	825	51,780	17,169	2.69%	18,177	(1,008)
560	878	56,106	19,576	2.67%	22,406	(2,830)
527	853	51,526	18,544	2.59%	20,396	(1,852)
538	817	54,206	20,202	2.64%	20,284	(82)
515	789	50,762	18,064	2.57%	18,730	(666)
559	832	54,054	19,615	2.69%	21,328	(1,713)
437	806	47,644	16,458	2.55%	16,911	(453)
456	745	48,534	16,051	2.76%	16,988	(937)
528	669	45,854	20,435	2.77%	19,262	1,173
452	710	48,708	16,748	2.86%	16,696	52
54,015	84,132	\$ 5,398,862	\$ 1,990,660		\$ 2,043,007	\$ (52,347)

Lucky for Life Set Prize Analysis Report

		Sales	Beginning Balance at 4/1/19	Settlement June 30 Year end Set Prize Liabilities - 7/4/19 Draw report	Qtrly/Yrly Settlements Transfers In (Out)
AR	\$	3,013,167	25,190	(42,747)	(42,747)
CO	·	15,810,292	(1,582)	29,604	29,604
СТ		18,020,966	57,848	(84,372)	(84,372)
DC		2,033,470	(31,318)	21,970	21,970
DE		2,926,224	10,087	(9,479)	(9,479)
IA		5,398,862	(28,685)	49,151	49,151
ID		3,087,576	(4,953)	13,070	13,070
KS		5,376,288	(19,706)	33,449	33,449
KY		7,201,794	19,094	(4,574)	(4,574)
MA		24,877,936	54,149	(103,308)	(103,308)
ME		3,570,208	2,147	2,278	2,278
MI		13,749,114	(13,246)	35,113	35,113
MN		7,069,012	10,479	(3,385)	(3,385)
MO		8,316,362	(17,504)	14,102	14,102
MT		2,720,392	(16,406)	(2,859)	(2,859)
NC		19,997,218	(23,568)	20,423	20,423
ND		3,001,928	15,738	(7,029)	(7,029)
NE		4,194,856	5,875	8,175	8,175
NH		5,684,018	11,033	(23,603)	(23,603)
ОН		19,344,902	(8,393)	23,628	23,628
OK		3,940,840	(33,585)	35,659	35,659
RI		4,954,236	5,513	(18,785)	(18,785)
SC		12,700,106	9,305	(942)	(942)
SD		2,832,414	(8,040)	2,827	2,827
VT		1,803,298	(9,337)	4,352	4,352
WY		2,444,696	(10,135)	7,282	7,282
	\$	204,070,175	-	-	_

Total Actual Set Prizes or Actual Lower Tier Prize Liability	Total Share of Set Prizes or Actual Lower Tier Prize Liability	Due From/(Due to) March 31, 2020
1,157,755	1,140,617	(419)
5,926,501	5,984,360	(29,837)
6,875,175	6,820,953	27,698
767,249	769,563	(11,662)
1,096,454	1,107,430	(10,368)
1,990,660	2,043,007	(31,881)
1,147,682	1,168,948	(13,149)
2,050,414	2,034,825	29,332
2,718,412	2,726,384	6,548
9,481,178	9,415,627	16,392
1,356,685	1,350,986	10,124
5,154,386	5,202,605	(26,352)
2,683,042	2,675,070	15,066
3,128,300	3,147,000	(22,102)
1,052,994	1,029,701	4,028
7,592,189	7,569,145	19,899
1,153,561	1,137,247	25,023
1,572,078	1,587,047	(919)
2,161,112	2,151,480	(2,938)
7,231,876	7,319,815	(72,704)
1,474,943	1,491,866	(14,849)
1,907,061	1,875,067	18,722
4,876,471	4,808,031	76,803
1,070,828	1,070,317	(4,702)
686,043	682,477	(1,419)
922,281	925,762	(6,334)
77,235,330	77,235,330	

Lucky for Life

Cost of Top and Second Prize Report

Draw Date	State	Win Num	Claim Date	Option	Cost o Prizes	
TOP PRIZE						
04/08/19	MT	22	4/9/2019	annuity	\$ 7,215	,000
04/22/19	RI	23	6/7/2019	cash	5,750	
01/09/20	NC	24	1/13/2020	cash	5,750	-
, ,			, ,		,	•
SECOND PRI	<u>ZE</u>					
01/17/19	WY	263	6/17/2019	cash	390	,000
03/25/19	CO	268	4/1/2019	cash	390	,000
03/25/19	NE	269	3/27/2019	cash	390	,000
04/01/19	KY	270	4/3/2019	cash	390	,000
04/01/19	KY	271	4/3/2019	cash	390	,000
04/01/19	SD	272	4/9/2019	cash	390	,000
04/04/19	KS	273	4/8/2019	cash	390	,000
04/04/19	MA	274	4/26/2019	annuity	655	,313
04/04/19	MI	275	4/8/2019	cash	390	,000
04/04/19	RI	276	4/19/2019	cash	390	,000
04/15/19	NC	277	4/24/2019	annuity	599	,672
04/22/19	MA	278	5/20/2019	cash	390	,000
05/02/19	NC	279	10/7/2019	cash	390	,000
05/06/19	MA	280	8/13/2019	cash	390	,000
05/06/19	MI	281	3/6/2020	cash	390	,000
05/09/19	NC	282	Expired - Unclaimed			-
05/20/19	MA	283	5/31/2019	cash	390	,000
05/27/19	ID	284	5/28/2019	annuity	428	,751
05/30/19	MA	285	5/31/2019	cash	390	,000
05/30/19	SC	286	6/6/2019	cash	390	,000
06/13/19	MO	287	11/12/2019	cash	390	,000
06/27/19	KY	288	7/12/2019	cash	390	,000
06/27/19	MN	289	9/16/2019	cash	390	,000
06/27/19	RI	290	12/23/2019	annuity	575	,032
07/01/19	OK	291	8/12/2019	cash	390	,000
07/11/19	MA	292	7/15/2019	cash	390	,000
07/11/19	OH	293	7/22/2019	annuity	600	,940
07/25/19	ОН	294	7/30/2019	cash	390	,000
07/29/19	MI	295	7/31/2019	cash	390	,000
07/29/19	SC	296	8/16/2019	cash	390	,000
			22			

Allocated Share
Allocation of
Percentage Second Prizes

Reported	Settlement	Iowa	Iowa
Reported	Settlement	IOWA	IOWA
04/17/19	, ,	2.64% \$	190,560
06/07/19	06/21/19	2.67%	153,466
01/31/20	02/14/20	2.64%	151,702
06/21/19	7/5/2019	2.64% \$	10,281
04/05/19	04/19/19	2.67%	10,420
03/29/19	04/12/19	2.67%	10,420
04/05/19	04/19/19	2.74%	10,701
04/05/19	04/19/19	2.74%	10,701
10/18/19	11/01/19	2.74%	10,701
04/12/19	04/26/19	2.62%	10,235
07/30/19	08/13/19	2.62%	17,198
04/12/19	04/26/19	2.62%	10,235
04/19/19	05/03/19	2.62%	10,235
05/22/19	06/05/19	2.74%	16,412
05/22/19	06/05/19	2.69%	10,491
10/11/19	10/25/19	2.50%	9,766
08/16/19	08/30/19	2.57%	10,022
03/06/20	03/20/20	2.57%	10,022
(180 day period)		2.56%	-
05/31/19	06/14/19	2.63%	10,263
05/31/19	06/14/19	2.66%	11,400
06/07/19	06/21/19	2.54%	9,919
06/07/19	06/21/19	2.54%	9,919
11/15/19	11/29/19	2.62%	10,234
08/09/19	08/23/19	2.62%	10,225
09/20/19	10/04/19	2.62%	10,225
01/10/20	01/24/20	2.62%	15,077
08/16/19	08/30/19	2.63%	10,259
07/19/19	08/02/19	2.56%	9,978
07/29/19	08/12/19	2.56%	15,375
08/02/19	08/16/19	2.66%	10,380
08/02/19	08/16/19	2.71%	10,558
08/16/19	08/30/19	2.71%	10,558

Lucky for Life

Cost of Top and Second Prize Report

Draw Date	State	Win Num	Claim Date	Option	Cost of Prizes
08/22/19	NC	297	8/23/2019	cash	390,000
08/26/19	NC	298	10/8/2019	annuity	673,016
08/29/19	SC	299	8/30/2019	cash	390,000
09/02/19	ME	300	9/24/2019	annuity	409,797
09/09/19	CO	301	3/4/2020	cash	390,000
09/09/19	DE	302	9/11/2019	cash	390,000
09/16/19	MA	303	9/20/2019	cash	390,000
09/19/19	MA	304	10/2/2019	cash	390,000
09/30/19	DE	305	10/4/2019	cash	390,000
10/14/19	OH	306	10/22/2019	cash	390,000
10/21/19	CT	307	11/7/2019	cash	390,000
11/11/19	MO	308	11/19/2019	annuity	493,087
11/18/19	NC	309	12/4/2019	cash	390,000
11/25/19	MI	310			
11/28/19	OK	311	12/2/2019	annuity	513,308
12/09/19	IA	312	12/12/2019	cash	390,000
12/09/19	NC	313	12/16/2019	cash	390,000
12/19/19	MA	314	1/10/2020	cash	390,000
12/30/19	CT	315	12/31/2019	annuity	
01/02/20	SD	316	1/7/2020	annuity	551,650
01/09/20	VT	317	1/27/2020	annuity	612,223
01/13/20	SC	318	1/21/2020	cash	390,000
01/16/20	MA	319	1/17/2020	cash	390,000
01/27/20	NC	320	3/20/2020	cash	390,000
02/10/20	MT	321	2/19/2020	cash	390,000
02/20/20	SC	322	2/24/2020	cash	390,000
02/24/20	MI	323	3/9/2020	annuity	623,120
03/02/20	CO	324	3/12/2020	cash	390,000
03/16/20	MO	325			
03/16/20	ОН	326	3/18/2020	annuity	728,828
03/26/20	NC	327			

Allocated Share
Allocation of
Percentage Second Prizes

Reported	Settlement	Iowa	Iowa
08/30/19	09/13/19	2.57%	10,018
12/04/19	12/18/19	2.70%	18,204
08/30/19	09/13/19	2.60%	10,156
10/18/19	11/01/19	2.59%	10,608
03/06/20	03/20/20	2.61%	10,167
09/13/19	09/27/19	2.61%	10,167
09/20/19	10/04/19	2.66%	10,366
10/04/19	10/18/19	2.61%	10,167
10/04/19	10/18/19	2.66%	10,365
10/25/19	11/08/19	2.71%	10,562
11/08/19	11/22/19	2.69%	10,488
12/02/19	12/16/19	2.77%	13,644
12/06/19	12/20/19	2.77%	10,786
		2.75%	-
12/05/19	12/19/19	2.73%	13,990
12/13/19	12/27/19	2.61%	10,164
12/23/19	01/03/20	2.61%	10,164
01/10/20	01/24/20	2.71%	10,584
pending		2.71%	-
01/13/20	01/27/20	2.60%	14,341
02/10/20	02/24/20	2.66%	16,273
01/24/20	02/07/20	2.62%	10,212
01/24/20	02/07/20	2.68%	10,466
03/27/20	04/10/20	2.75%	10,707
02/21/20	03/06/20	2.69%	10,504
02/28/20	03/13/20	2.66%	10,369
03/18/20	04/01/20	2.73%	16,997
03/20/20	04/03/20	2.67%	10,425
		2.69%	-
03/27/20	04/10/20	2.69%	19,629
		2.77%	-

Iowa Lottery Authority

Staff

This engagement was performed by:

Marlys K. Gaston, CPA, Deputy Lesley R. Geary, CPA, Manager Brandon J. Vogel, Senior Auditor II Charles P. Duff, Assistant Auditor

Budget For Lottery Fund

			FY 2021		
		FW 2020	Board	FY 2022	FY 2023
		FY 2020	Approved	Proposed	Proposed
		Actual	Budget	Budget	Budget
Resources					
Lottery sales		371,953,494	355,853,000	368,500,000	368,500,000
Interest income		383,498	500,000	500,000	500,000
Application fees		3,750	5,000	5,000	5,000
Other		7,436	5,000	5,000	5,000
Total Resources		372,348,178	356,363,000	369,010,000	369,010,000
Expenses and Change in Net Assets					
Prizes		236,317,005	216,000,723	228,087,000	228,087,000
Retailer compensation		24,314,334	23,843,151	24,690,500	24,690,500
Advertising production and	media purchases	6,780,551	14,234,120	14,740,000	14,740,000
Retailer Lottery system/Term	inal Communications	6,125,443	9,191,012	7,589,214	7,464,214
Instant/Pull-tab ticket exper	se	3,251,770	4,284,428	4,484,750	4,484,750
Vending machines & mainter	nance/Ticket dispensers	420,413	535,216	539,248	539,248
Courier delivery of instant ti	ckets	660,809	660,000	660,000	660,000
Interest expense		0	0	0	0
Lottery operating expense		13,503,470	15,376,419	15,146,419	15,146,419
Increase (decrease) in net as	ssets	-1,647	-462,600	-418,600	-532,600
Total Expenses and Chang	e in Net Assets	291,372,148	283,662,469	295,518,531	295,279,531
Proceeds					
Proceeds Transfer to Vetera	ns Trust Fund	2,500,000	2,500,000	2,500,000	2,500,000
Public Safety Survivor Benefit F	und	100,000	100,000	100,000	100,000
Proceeds Transfer to Genera		78,929,332	70,100,531	70,891,469	71,130,469
Total Proceeds Transfers		81,529,332	72,700,531	73,491,469	73,730,469
Total Expenses and Proce	eds	372,901,480	356,363,000	369,010,000	369,010,000

Lottery Operations - Budget Detail

			2021 Board Approved	FY 2022 Proposed	FY 2023 Proposed
	FY	2020 Actual	Budget	Budget	Budget
Administrative payroll*	\$	10,861,223	\$ 11,624,950	\$ 11,624,950	\$ 11,624,950
Travel & Transportation	\$	229,288	\$ 417,500	\$ 417,500	\$ 417,500
Supplies	\$	71,026	\$ 103,000	\$ 103,000	\$ 103,000
Printing	\$	1,402	\$ 20,000	\$ 10,500	\$ 10,500
Postage	\$	7,097	\$ 7,000	\$ 7,000	\$ 7,000
Communications	\$	186,746	\$ 192,400	\$ 192,400	\$ 192,400
Rentals	\$	318,204	\$ 301,689	\$ 285,689	\$ 285,689
Utilities	\$	92,719	\$ 98,800	\$ 98,800	\$ 98,800
Professional fees	\$	169,265	\$ 308,500	\$ 204,000	\$ 204,000
Outside services and repair	\$	217,847	\$ 374,211	\$ 274,211	\$ 274,211
Data processing	\$	125,918	\$ 150,000	\$ 150,000	\$ 150,000
Equipment	\$	206,844	\$ 452,869	\$ 452,869	\$ 452,869
Reimbursement to state agencies	\$	479,618	\$ 531,900	\$ 531,900	\$ 531,900
Depreciation	\$	481,223	\$ 707,600	\$ 707,600	\$ 707,600
Other expenses	\$	55,050	\$ 86,000	\$ 86,000	\$ 86,000
Total operating expenses	\$	13,503,470	\$ 15,376,419	\$ 15,146,419	\$ 15,146,419

^{*} FY 2022 and FY 2023 Proposed Budgets for "Administrative Payroll" do not include salary and benefit cost increases

Matthew N. Strawn · Chief Executive Officer

Date: September 29, 2020

To: Iowa Lottery Board

From: Larry L. Loss

Re: Pull-tab Vending Machine Contract Extension

The Iowa Lottery issued RFP IL 16-11, Request for Proposal, Pull-tab Vending Machines and Related Services in April, 2016.

The purpose of this Request for Proposal (RFP) was to solicit proposals from qualified firms or vendors interested in providing pull-tab vending machines (PTVM) and related services for the Iowa Lottery Authority (Lottery), pursuant to the authority of Iowa Code, Chapter 99G.

Pollard Games, Inc. DBA American Games located in Council Bluffs, Iowa, was the sole bidder.

On June 28, 2016, the Iowa Lottery Board approved the Iowa Lottery to issue a Notice of Intent to Award to Pollard Games, Inc. DBA American Games. Subsequently, the contract terms were negotiated. The initial contract term was October 1, 2016 through September 30, 2019. There are three one-year extensions available under this contract. The three extension periods are also subject to a Consumer Price Index (CPI) adjustment.

On September 24, 2019, the Board amended the contract to use the July to July CPI adjustment rate and exercised the first contract extension available under the contract. With that extension, the contract was extended to September 30, 2020.

Background Information

The Iowa Lottery became the first US lottery to sell pull-tab tickets in 1987. In FY 2019, the Iowa Lottery sold \$10,876,605 million in pull-tabs. This fiscal year, pull-tabs sales are anticipated to be in excess of \$11 million dollars.

Today, the Iowa Lottery sells pull-tab tickets exclusively through vending machines, which are presently installed in approximately 335 licensed retail locations throughout Iowa. The Lottery purchased its current pull-tab vending machines from American Games in 2016, and have been utilizing and maintaining them ever since.

The current contract for pull-tab vending machine maintenance and related services, held by Pollard Games, Inc. DBA American Games, expires on September 30, 2019.

Recommendation

Iowa Lottery staff is requesting Board approval to exercise the second extension of the Pull-tab Vending Machines and Related Services contracts with Pollard Games, Inc. DBA American Games thus extending the contract through September 30, 2021.

The contract calls for the CPI adjustment period to be July to July. The CPI change for the contract extension is 1%.

With your approval, the Iowa Lottery will exercise the first contract extension available under this contract and amend it to reflect that the annual CPI rate adjustment will reflect the July to July time period.

Extension to the Agreement for Maintenance of Pull-Tab and Instant Ticket Vending Machines

THIS EXTENSION, is effective on October 1, 2020 and is made by and between the IOWA LOTTERY AUTHORITY (the "Lottery"), and Pollard Games, Inc. dba American Games (Contractor).

In consideration of the premises and the mutual promises and covenants herein contained, the parties hereto agree as follows:

SECTION 1. IDENTITY OF THE PARTIES.

- 1.1 The Lottery is an instrumentality of the State of Iowa and is authorized by Iowa Code Chapter 99G to conduct a lottery in the State of Iowa. The Lottery's address is 13001 University Avenue, Clive, Iowa 50325.
- 1.2 The Contractor is a corporation established under laws of the state of Delaware. American Games is engaged in the business, among other things, to manufacture, lease and service pull-tab ticket vending machine. The address for Contractor is 504 34th Avenue, Council Bluffs, IA 51501.

SECTION 2. EXTENSION OF TERM,

On or about October 1, 2016, the Lottery and Contractor entered into an Agreement for Maintenance of Pull-Tab and Instant Ticket Vending Machines (Agreement). The term of the Agreement was for three years, plus three one-year extension periods exercisable at the option of the Lottery. Pursuant to Section 4 of the Agreement, the second option period is hereby exercised extending the term through September 30, 2021.

SECTION 3. AGREEMENT OTHERWISE UNCHANGED.

Except as specifically modified hereby, the terms of this Agreement shall remain in full force and effect,

SECTION 4. EXECUTION.

IN WITNESS WHEREOF, in consideration of mutual covenants set forth above and for other good and valuable consideration, the receipt, adequacy and legal sufficiency of which are hereby acknowledged, the parties have entered into the above Extension and have caused their duly authorized representatives to execute this Extension.

Iowa Lottery Authority		Pollard Games, Inc. dba American Games
By:		By:
-,	Larry Loss Executive Vice President	Steven Fingold President
Date:		Date:

Amendment Number Four to Agreement for Acquisition and Maintenance of Pull-Tab Vending Machines Between

Iowa Lottery Authority

And

Pollard Games, Inc., dba American Games

This Contract Amendment ("Amendment") to the Agreement for Acquisition and Maintenance of Pull-Tab Vending Machines entered into on October 1, 2016 ("Agreement"), is between the lowa Lottery Authority ("Lottery") and Pollard Games, Inc. doing business as 'American Games" (Contractor"). The Lottery and Contractor agree as follows:

- 1. Purpose. The purpose of the Amendment is to update the pricing (pursuant to clause 6.3 CPI cost adjustments That reflects an increase in prices based on the CPI change of 1% utilizing the National All Urban CPI, July to July).
- 2. Term. Section 4 of the Agreement is rescinded in its entirety, and hereby replaced by the following new Section 4:

The term of this Agreement will be from October 1, 2020 through September 31, 2021.

- 3. Pricing. Section D of the Agreement is replaced with the attached new Schedule D, October 1, 2020 September 31, 2021.
- 4. Amendments. This Amendment may only be modified by mutual consent of the Lottery and the Contractor, in writing and executed by all parties.
- 5. Effect of Amendment on Agreement. Except as set forth by this Amendment, all other provisions of the Agreement shall remain in full force and effect.

Iowa Lottery Authority	Pollard Games, Inc., dba American Games
Ву:	Ву:
Larry Loss	Steven Fingold
Executive Vice President	President
Date:	Date:

SCHEDULE D OCTOBER 1, 2020 - SEPTEMBER 30, 2021

PURCHASE – PTVM	6 game	12 game
Cost per machine:		
Cost of machines – outright purchase	\$4,625	\$5,996
Cost of relocation/removal services per machine, per occurrence	\$134	\$134
Repurchase price for each machine at the end of year 3	\$323	\$377
Repurchase price for each machine at the end of year 4	\$215	\$270
Repurchase price for each machine at the end of year 5	\$108	\$162
Repurchase price for each machine at the end of year 6	\$1	\$2

CPI PERCENTAGE ADJUSTMENT REQUESTED ON PURCHASE OF PTVM, YEARS 2-6 UTILIZING THE NATIONAL ALL URBAN CPI, AUGUST TO		
AUGUST:	6 game	12 game
Monthly cost per machine for maintenance services	100%	100%
Cost of relocation/removal services per machine, per occurrence	100%	100%
NOTE: In the event of a CPI decrease, pricing will remain at the then current rates	5.	

Monthly Maintenance Fee Per Machine, Per Month			
Maintenance fee per machine is based on total amount of machines in service.			
250 <number machines<400<="" of="" th=""><th>\$65</th><th>per machine, per month</th></number>	\$65	per machine, per month	
400 <number machines<600<="" of="" td=""><td>\$54</td><td>per machine, per month</td></number>	\$54	per machine, per month	
600 <number machines<800<="" of="" td=""><td>\$43</td><td>per machine, per month</td></number>	\$43	per machine, per month	

Additional Monthly Cost Per Machine:					
OPTION	Ordered at time	1 ~ 1	Ordered during	Ordered during	Ordered during
OFTION	of initial order		Year 2	Year 3	Year 4.6
	Purchase \$	Purchase \$	Purchase \$	Purchase \$	Purchase \$
Electronic Age Check	TBD	TBD	TBD	TBD	TBD
Remote shut-off	\$108	\$108	\$108	\$108	TBD
Custom Color	\$54	\$54	\$54	\$65	TBD
Custom Decals	TBD	TBD	TBD	TBD	TBD

Reduction of Cost Per Machine:					
OPTION	Ordered at time of initial order	Ordered during Year 1	Ordered during Year 2	Ordered during Year 3	Ordered during Year 4-6
	Purchase \$	Purchase \$	Purchase \$	Purchase \$	Purchase \$
NO Coin Acceptors per 3.10.5	-\$204	-\$204	-\$204	-\$204	TBD

Service for Existing Instant ticket and Pull-tab vending machines:

American Games will provide maintenance to existing equipment during the conversion period at existing maintenance rates. With the anticipated reduction in PTVMs, and the eventual removal of the ITVMs, we anticipate reducing the number of maintenance staff (based on total number of machines) by December 31, 2016. If the conversion period extends beyond December 31, 2016, response rates may need to be adjusted to accommodate a reduced field staff.

Kim Reynolds · Governor Adam Gregg · Lt. Governor Matthew N. Strawn · Chief Executive Officer

Date: September 29, 2020

To: Iowa Lottery Board

From: Larry L. Loss

Re: Purchase of Pull-tabs Contract Extension

The Iowa Lottery issued RFP IL 18-01, Request for Proposal, Purchase of Pull-tab tickets on July 31, 2017.

The purpose of this Request for Proposal (RFP) was to solicit proposals from qualified firms or vendors interested in printing pull-tab tickets and providing related services for the Iowa Lottery Authority (Lottery), pursuant to the authority of Iowa Code, Chapter 99G. The Lottery intended to award one vendor a single contract but reserved the right at its sole discretion to award additional contracts to print Lottery pull-tab tickets. The award of the contract did not guarantee the Lottery would print any tickets with that vendor.

Pollard Games, Inc. DBA American Games located in Council Bluffs, Iowa, was the sole bidder.

On September 26, 2017, the Iowa Lottery Board approved the Iowa Lottery to issue a Notice of Intent to Award to Pollard Games, Inc. DBA American Games.

Subsequently, the contract terms were negotiated. As part of that negotiation, the contract was issued to Pollard Games, Inc. DBA American Games. The initial term of the contract is April 1, 2018 – December 31, 2019. The contract further provides for three one-year extensions beyond the initial term. The three extension periods are also subject to a Consumer Price Index (CPI) adjustment.

On September 24, 2019, the Board amended the contract to use the July to July CPI adjustment rate and exercised the first contract extension available under the contract. With that extension, the contract was extended to December 31, 2020.

Background Information

The Lottery operates on a multiple game strategy and multiple price point strategy and plans to have at least 18 games available for sale at all times. New tickets at the \$.25, \$.50, \$1, \$2 and \$5 price points. New games will be introduced periodically throughout the year. The ticket size and unit size are all the same regardless of price point. The Lottery has a base of approximately 335 retailers selling pull-tab tickets within Iowa. The Lottery's current gaming system is operated by Scientific Games which includes on-site verification that each pull-tab ticket being cashed was purchased at that location.

The value of the contract will vary from year to year based on the number of games that are printed. Based on current ticket sales, the value of this contract is approximately \$300,000 per year.

Recommendation

Iowa Lottery staff is requesting Board approval to exercise the second extension of the Pull-tab Printing and Related Services contracts with Pollard Games, Inc. DBA American Games thus extending the contract through December 31, 2021.

The contract calls for the CPI adjustment period to be July to July. The CPI change for the contract extension is 1%.

With your approval, the Iowa Lottery will exercise the second contract extension under this contract and amend it to reflect the annual CPI rate adjustment.

EXTENSION TO THE AGREEMENT FOR THE PURCHASE OF PULL-TAB TICKETS AND RELATED SERVICES

This Extension and Amendment of Agreement for the Purchase of Pull-Tab Tickets and Related Services (Extension) is effective on the last date set forth below and is made by and between the lowa Lottery Authority (Lottery) and Pollard Games, Inc., dba American Games (Contractor).

In consideration of the mutual covenants contained in this Extension, the sufficiency of which is acknowledged, it is agreed as follows:

SECTION 1. IDENTITY OF THE PARTIES.

- 1.1 The Lottery is an instrumentality of the State of Iowa and is authorized by Iowa Code Chapter 99G to conduct a lottery in the State of Iowa. The Lottery's address is 13001 University Avenue, Clive, Iowa 50325.
- 1.2 The Contractor is a corporation established under the laws of the state of Delaware. American Games is engaged in the business, among other things, of printing pull-tab tickets. The address for Contractor is 504 34th Avenue, Council Bluffs, IA 51501.

SECTION 2. EXTENSION OF TERM.

On or about April 1, 2018, the Lottery and Contractor entered into an Agreement for the Purchase of Pull-Tab Tickets and Related Services ("Agreement"). The term of the Agreement was for one year, plus three one-year extension periods exercisable at the option of the Lottery. Pursuant to Section 5 of the Agreement, the second option period is hereby exercised extending the term through December 31, 2021.

SECTION 3. AGREEMENT OTHERWISE UNCHANGED.

Except as specifically modified hereby, the terms of this Agreement shall remain in full force and effect.

SECTION 4. EXECUTION.

IN WITNESS WHEREOF, in consideration of the mutual covenants set forth above and for other goods and valuable consideration, the receipt, adequacy and legal sufficiency of which are hereby acknowledged, the parties have entered into the above Extension and have caused their duly authorized representatives to execute this Extension.

Iowa Lottery Authority

Ву:		Date:	
Name:	Larry Loss		
Tille:	Executive Vice President		
Pollare	I Games, Inc dba American Games		
ronait	Toaines, include Atherican Games		
Ву:		Date:	
Name:	Steven Fingold		
Title:	President		

Amendment Number Two to Agreement for Puli-Tab Tickets and Related Services Between Iowa Lottery Authority And Pollard Games, Inc., dba American Games

This Contract Amendment ("Amendment") to the Agreement for Pull-Tab Tickets and Related Services entered into on April 1, 2018 ("Agreement"), is between the lowa Lottery Authority ("Lottery") and Pollard Games, Inc. doing business as 'American Games" (Contractor"). The Lottery and Contractor agree as follows:

- Purpose. The purpose of the Amendment is to update the pricing (pursuant to clause 7.3 CPI
 cost adjustments That reflects an increase in prices based on the CPI change of 1% utilizing the
 National All Urban CPI, July to July) Agreement.
- 2. Term. Section 5 of the Agreement is rescinded in its entirety, and hereby replaced by the following new Section 5:

The term of this Agreement will be from January 1, 2021 through December 31, 2021.

- 3. Pricing. Schedule B of the Agreement is replaced with the attached new Schedule B, Pull-Tab Pricing January 1, 2021 December 31, 2021.
- 4. Amendments. This Amendment may only be modified by mutual consent of the Lottery and the Contractor, in writing and executed by all parties.
- 5. Effect of Amendment on Agreement. Except as set forth by this Amendment, all other provisions of the Agreement shall remain in full force and effect.

Iowa Lottery Authority	Pollard Games, Inc., dba American Games		
Ву:	Ву:		
Larry Loss	Steven Fingold		
Executive Vice President	President		
Date:	Date:		

SCHEDULE B PRICING MATRIX Pull-Tab Pricing January 1, 2021 – December 31, 2021.

SECTION 1. PRICING FOR GAMES AND OTHER MATERIALS. The prices of tickets provided by the Contractor shall be as follows:

Ticket Quantity	Cost of Order	Cost per Ticket	
250,000	\$ 5,958.30	\$	0.02383
500,000	\$ 9,382.14	\$	0.01876
1,000,000	\$15,905.94	\$	0.01591
1,500,000	\$23,180.32	\$	0.01545
2,000,000	\$29,940.60	\$	0.01497
2,500,000	\$36,654.62	\$	0,01466
3,000,000	\$42,628.34	\$	0.01421
3,500,000	\$49,265.24	\$	0.01408
4,000,000	\$55,768.48	\$	0.01394
5,000,000	\$68,888.06	\$	0.01378

SECTION 2. NEW GAME DEVELOPMENT. The development of a new game shall include creative development, trademark search, press proofs, 12 units of sample tickets, 950 retailer pages and 660 sales sheets.

SECTION 3. ONE TIME SET-UP CHARGE. Contractor will charge the Lottery a one-time charge for developing each new game the sum of \$3,598. This charge will be billed in accordance with section 7, of this Agreement.

SECTION 4. ADDITIONAL PRODUCT PRICING. Upon request by the Lottery in the Working Papers, the Contractor shall provide selective "seeding" of tickets, ultra-violet ink, and/or fluorescent lnks. Additional costs for these products are:

Ultra-violet inks	Add \$514 per game
Fluorescent inks	Add \$0.15/square inch/per thousand tickets
Selective seeding	Add 10% of the base game price per game
Standard industry ticket size with barcode activation insert*	Discount of \$0.50 per 1000 tickets*
Printing options, full barcode validation and or promotional ideas found in Appendix A	Pricing to be determined based on final specifications

^{*}Standard industry ticket size is 1 7/8" x 3 $\frac{3}{4}$ ", a shorter 5 tab ticket with a barcode insert or barcode activation card to be inserted into each pull-tab unit of tickets. (Current Lottery ticket size is 1 7/8" x 4 $\frac{1}{4}$ ".)

Pricing for other printing options, full barcode validation and or promotional ideas to be determined based upon final specifications at time of order.